
FUND UPDATE YOUR INVESTMENT PERFORMANCE







CONTENTS



🖫 Market Outlook 🔓 Fund Performance 📲 Contents 🗳 Individual Funds 🗳 Group Funds 🚮 < 🔪 🖂

INDIVIDUAL FUNDS

Click on the Fund Name for details

MARKET OUTLOOK	2	KOTAK GUARANTEED GROWTH FUND (ULIF-013-27/06/03-GRTGWTFND-107)	26
FUND PERFORMANCE OF ULIP FUNDS	7	KOTAK GUARANTEED BALANCED FUND (ULIF-010-27/06/03-GRTBALFND-107)	27
PRODUCT - FUND MATRIX	10	PENSION CLASSIC OPPORTUNITIES FUND (ULIF-042-07/01/10-PNCLAOPFND-107)	28
CLASSIC OPPORTUNITIES FUND (ULIF-033-16/12/09-CLAOPPFND-107)	12	KOTAK PENSION OPPORTUNITIES FUND (ULIF-032-17/07/09-PNOPPFND-107)	29
FRONTLINE EQUITY FUND (ULIF-034-17/12/09-FRLEQUFND-107)	13	PENSION FRONTLINE EQUITY FUND (ULIF-044-11/01/10-PNFRLEQFND-107)	30
DYNAMIC FLOOR FUND II (ULIF-035-17/12/09-DYFLRFND2-107)	14	PENSION GUARANTEE FUND (ULIF-038-21/12/09-PNGRTFND-107)	31
BALANCED FUND (ULIF-037-21/12/09-BALKFND-107)	15	KOTAK PENSION GROWTH FUND (ULIF-030-07/01/09-PNGWTFND-107)	32
KOTAK OPPORTUNITIES FUND (ULIF-029-02/10/08-0PPFND-107)	16	KOTAK PENSION FLOOR FUND (ULIF-031-13/07/09-PNFLRFND-107)	33
KOTAK AGGRESSIVE GROWTH FUND (ULIF-018-13/09/04-AGRGWTFND-107)	17	PENSION FLOOR FUND II (ULIF-043-08/01/10-PNFLRKFND2-107)	34
GUARANTEE FUND (ULIF-048-05/02/10-GRTFND-107)	18	KOTAK PENSION BALANCED FUND (ULIF-011-27/06/03-PNBALFND-107)	35
MONEY MARKET FUND (ULIF-041-05/01/10-MNMKKFND-107)	19	PENSION BALANCED FUND II (ULIF-046-24/01/10-PNBALFND2-107)	36
KOTAK DYNAMIC GROWTH FUND (ULIF-012-27/06/03-DYGWTFND-107)	20	KOTAK PENSION BOND FUND (ULIF-017-15/04/04-PNBNDFND-107)	37
DYNAMIC FLOOR FUND (ULIF-028-14/11/06-DYFLRFND-107)	21	KOTAK PENSION GILT FUND (ULIF-008-27/06/03-PNGLTFND-107)	38
KOTAK DYNAMIC BALANCED FUND (ULIF-009-27/06/03-DYBALFND-107)	22	KOTAK PENSION FLOATING RATE FUND (ULIF-022-07/12/04-PNFLTRFND-107)	39
KOTAK DYNAMIC BOND FUND (ULIF-015-15/04/04-DYBNDFND-107)	23	PENSION MONEY MARKET FUND II (ULIF-039-28/12/09-PNMNMKFND-107)	40
KOTAK DYNAMIC GILT FUND (ULIF-006-27/06/03-DYGLTFND-107)	24	KOTAK ADVANTAGE MULTIPLIER FUND II (ULIF-026-21/04/06-ADVMULFND2-107)	41
KOTAK DYNAMIC FLOATING RATE FUND (ULIF-020-07/12/04-DYFLTRFND-107)	25	DISCONTINUED POLICY FUND (ULIF-050-23/03/11-DISPOLFND-107)	42

GROUP FUNDS

Click on the Fund Name for details

KOTAK GROUP DYNAMIC FLOOR FUND (ULGF-015-07/01/10-DYFLRFND-107)	44	KOTAK GROUP SECURE CAPITAL FUND (ULGF-016-12/04/11-SECCAPFND-107)	50
KOTAK GROUP BALANCED FUND (ULGF-003-27/06/03-BALFND-107)	45	KOTAK GROUP SHORT TERM BOND FUND (ULGF-018-18/12/13-SHTRMBND-107)	51
KOTAK GROUP BOND FUND (ULGF-004-15/04/04-BNDFND-107)	46	KOTAK GROUP PRUDENT FUND (ULGF-019-04/07/17-KGPFFND-107)	52
KOTAK GROUP GILT FUND (ULGF-002-27/06/03-GLTFND-107)	47	ANNEXURE	53
KOTAK GROUP FLOATING RATE FUND (ULGF-005-07/12/04-FLTRFND-107)	48	DISCLAIMER	57
KOTAK GROUP MONEY MARKET FUND (ULGF-001-27/06/03-MNMKFND-107)	49		

MARKET OUTLOOK

🖺 Market Outlook 🔓 Fund Performance 🔓 Contents 🔓 Individual Funds 🔓 Group Funds 🚮 < 🔪 🖂



Month Gone By - Markets

Month Gone By – Markets (period ended August 30, 2022)

Markets increased by 3.5% m-o-m tracking global cues and robust earnings, but ended the month on a downward trajectory due to Federal Reserve Chair Jerome Powell's comments at the Jackson Hole symposium. All sectors barring Healthcare and IT ended the month in the green. Utilities and Industrials were the best-performing sectors. The INR continued to depreciate against the USD due to aggressive rate hikes in the US as well as volatile crude prices. INR depreciated by 0.2% m-o-m, reaching ~79.46/USD in August. Yields fell, with the 10y benchmark trading in a range of 7.16%-7.35% and eventually ending the month 13bps lower m-o-m at 7.19%. The 10y benchmark averaged 7.25% in August.

Inflation in US and UK remained elevated at 8.5% and 8.8% respectively in July, while EU registered 9.1% inflation in August. With monetary policy meetings coming up in September, all eyes were on the Federal Reserve's annual symposium of central banks at Jackson Hole, Wyoming. Fed Chair Jerome Powell affirmed that higher interest rates will likely persist "for some time...the historical record cautions strongly against prematurely loosening policy." This was interpreted as an extremely hawkish signal by markets, which promptly sold off in the US and elsewhere globally. Expectations of 75bps hikes by the Fed, ECB and BOE in September are quite high.

On the domestic front, the RBI raised rates by 50bps at its August meeting, with the repo rate now at 5.40%. The RBI's growth and inflation forecasts for FY23 remain unchanged, while it also provided its forecast for Q1FY24 (CPI inflation – 5.0%, GDP growth – 6.7%). Q1FY23 GDP growth came in at 13.5% YoY, led by a recovery in the services sector and helped by a favourable base effect.

Brent crude remained volatile, although it ended the month at USD 93/bbl – it also went as high as USD 105/bbl during the month, with sharp movements throughout this period. Volatility is expected to continue due to tight supply, as well as the potential for higher demand in the coming months as Europe's gas shortages force countries to turn to diesel for heating. Gold ended August lower at USD 1,702/oz compared to USD 1,766/oz at the end of July.

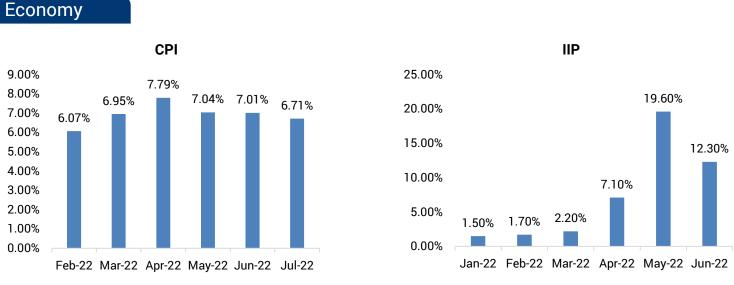
	1 Month	1 Year	5 Year (CAGR)
Nifty	3.5%	3.7%	12.4%
NSE Midcap 50	4.7%	14.0%	12.7%
Crisil Composite Bond Index	1.3%	2.2%	6.5%
Gold(USD/oz)	-3.1%	-5.6%	5.3%
Brent Crude(USD/bbl)	-12.3%	32.2%	13.0%

Source: Bloomberg

MARKET OUTLOOK



🖺 Market Outlook 🔓 Fund Performance 🗳 Contents 🗳 Individual Funds 🗳 Group Funds 🚮 🔇 🔪 🖂



Source: Bloomberg

IIP: June IIP registered a growth of 12.3% yoy (May: 19.6%), with a slightly unfavourable base effect, but with some sequential momentum. Sequentially, IIP rose by 0.1%. On a sectoral basis, all components exhibited positive growth (over June 2021) led by electricity production growing by 16.4% (May: 23.5%), manufacturing by 12.5% (20.6%), and mining activity by 7.5% (11.2%). As per the use-based classification, capital goods production grew the most by 26.1% (over June 2021) (May: 54.4%), followed by consumer durables by 23.8% (58.4%), primary goods by 13.7% (17.8%), intermediate goods by 11.0% (17.5%), infrastructure/construction goods by 8.0% (18.1%) and consumer non-durables growth at 2.9% (1.0%).

CPI: Headline CPI inflation in July dropped to 6.71% compared to 7.01% in June supported by easing food inflation. Food inflation at 6.8% (June: 7.7%) was the main contributor to headline inflation, with sequential easing in meat and fish (-2.9%), oils and fats (-2.5%) and vegetables (-0.1%). However, fruit prices rose by 2.8% sequentially. July core inflation (CPI excluding food, fuel, pan and tobacco) was virtually unchanged at 6.2% (June: 6.3%), with a pick-up in the sequential momentum of 0.7% (0.1% mom in June). Most components declined sequentially; however, education (0.5% mom in July) and clothing and footwear (0.4%) were significant contributors. T&C cost reduction (-1.4% mom) reflected the impact of lower pump prices following excise duty cuts.

Trade Deficit: Trade deficit widened once again to a record USD 31.0bn in July 2022, with exports (-12.2% MoM) and imports (-0.1% MoM) declining sequentially. Core imports rose by 1.2% MoM, while non-oil exports declined by 5.3% MoM, showing weakness in external demand as well as resilient domestic demand. While oil deficit rose materially, coal and gold imports declined sequentially; however, majority of the top 10 major commodity exports have witnessed a decline on both sequential and YoY basis.



Survey Contents Survey Content

Fiscal deficit: Fiscal deficit for Apr-July 2022 came in at 4.0% of GDP vs BE of 6.4%. The cumulative deficit in INR for the first four months of this fiscal year is 20.5% of the total budgeted deficit for the full year, which is the lowest ratio (at this point in the fiscal year) in the last 21 years. Direct taxes grew 43% FYTD yoy, while indirect taxes grew at 11% FYTD yoy (GST growing by 29% FYTD yoy). Total expenditure contracted to INR 1.8tn in July from INR 3.6tn in June, with a decrease in capital expenditure to INR 0.3tn (from INR 0.7tn in June) and revenue expenditure to INR 1.5tn (from INR 2.9tn in June), mainly due to lower spending in roads and rural ministries.

GDP: Q1FY23 GDP growth expectedly rebounded to 13.5%, led by recovery in the services sector. Despite sequential contraction, the strong YoY growth partly reflects a favorable base effect, as Q1FY22 growth was severely impacted by the Covid Delta wave. On the production front, GVA growth at 12.7% (3.9% in Q4FY22) was led by Services growing 17.6%, with the industrial sector also rising, to 8.6%. Growth disappointed in Manufacturing, partly owing to sequential easing in corporate profitability led by rising input costs and supply shortages. Construction rose 16.8%, while electricity demand remained resilient. Services depicted the impact of full normalization, especially in contact-intensive services, led by trade hotels and T&C. Public Services rose 26.3%, possibly also supported by the 'others' category, which includes sectors like education, etc. Agriculture grew 4.5%, but uneven distribution of the monsoon may pose a mild downside risk for Q2FY23. Private GVA growth remained steady at 12.2%. Growth remains tepid on a 3-year CAGR basis, with real GDP only having a CAGR of 1.3% over Q1FY20.

	-		
CY Ending	Net FII Flows (\$ Billion)	Net FII Debt (\$ Billion)	Net DII Flows (\$ Billion)
CY 16	3.2	(6.4)	5.4
CY 17	7.8	23.0	14.1
CY 18	(4.4)	(6.9)	15.9
CY 19	14.4	3.7	6.0
CY 20	23.0	(14.1)	(4.8)
CY21	3.8	3.1	12.7
CY22YTD	(21.5)	(1.1)	30.8

FLOWS

Source: Bloomberg

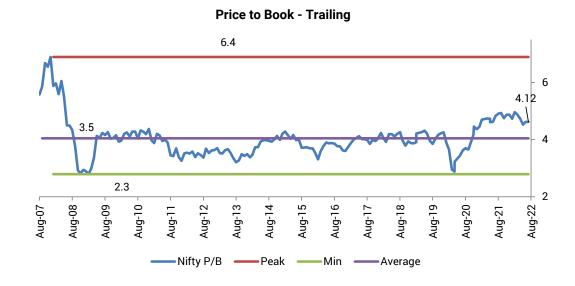
Deal flow picked up in August with 13 deals worth ~\$2bn executed. Key deals included Max Health Care (\$1.15bn) and Zomato (\$390mn).

FIIs were net buyers in the month of August 2022 to the tune of \$6.8bn while DIIs turned sellers at \$890M.



🖺 Market Outlook 🔓 Fund Performance 🗳 Contents 🗳 Individual Funds 🗳 Group Funds 🚮 🔇 🔪 🖂

Equity Market Outlook



Source: NSE

- Interest rate and Inflation: The hawkish comments of the US Fed chair at the recently meeting
 may correct the market's perception of the US Fed easing on rate hikes in the near future.
 The US Fed is entirely focused on bringing down inflation to intended levels and has signaled
 further rate increases to induce a slowdown in US economic activity and demand in order to
 curb inflation and inflation expectations. Faster rate hike by US Fed than current expectation
 may lead to follow up action by other central banks in our view.
- GST collections: GST collection continues to remain robust even in the month of August 2022 at Rs1.44 tn. Govt. has now achieved nearly 50% of its full year GST target in just 5 months. The continued high collection momentum suggests that government might overshoot its GST collection target, which can also help government exceed the overall receipts target. Higher GST collection does provide comfort on overall fiscal position of the government.
- High and volatile energy prices: Crude prices have remain volatile and moved between 90-105 dollar per barrel range, keeping the markets anxious. Also, rising gas prices in EU needs to be closely monitored for any adverse economic impact. However, the Indian government is planning to tweak the natural gas pricing policy to cushion consumers from global shocks and ensure fair rates for both buyers and producers.
- Quarterly earnings: Corporate earnings in last quarter was mixed bag. While there has been cautious commentary on demand by few industries however material demand weakness has not impacted the operations as yet. Margin pressure were seen across multiple industries. As the benefit of the recent moderation in commodity cost starts to accrue in 2HFY23E, we expect other sectors like Consumer, Autos and Cement profitability to improve going forward.

MARKET OUTLOOK



🖺 Market Outlook 🔓 Fund Performance 🔓 Contents 🗳 Individual Funds 🗳 Group Funds 🚮 🔇 🔪 🖂

 Monsoon update: As at end of August, Rainfall level is 7% higher at PAN India level. India is likely to receive normal rainfall between 94-106% of long term average state-run IMD predicted. This is likely to be 4th consecutive year of normal monsoon. However, rainfall level varries at state level with few states in north have deficient rainfall till date whereas few southern states have seen excessive rainfall.

Debt Market Outlook



Source: Bloomberg

Markets were anticipating a less-hawkish RBI MPC heading into the August meeting reflected in yields moving lower at the start of the month. However, all such expectation and consequent positioning were quickly revised post the meeting as the RBI continued to focus on frontloaded inflation-targeting opting for a 50bps rate hike as against market expectations of a 35bps hike.

Post the disappointment in the MPC meeting, markets found some comfort from the CPI Inflation reading that came in lower signaling that inflation has perhaps peaked for this cycle. Sentiment was further helped by the familiar discussion at this time of the year around index inclusion. Amidst all this, market participants also had to cope with the hawkish actions/guidance of major global central banks and crude prices sustaining at elevated levels.

Going forward, the market will try to price in every news pertaining to index inclusion. Supply of SDL will also be a key monitorable as SDL auctions have vastly undershot the indicative calendar till now. In addition, the trajectory of crude prices and actions/commentary of major global central banks will also have a bearing on domestic yields.

FUND PERFORMANCE OF ULIP FUNDS



🔓 Market Outlook 🦉 Fund Performance 🦉 Contents 🔮 Individual Funds 🗳 Group Funds 🚮 🔇 🔪 🖂

Funds available with insurance plans launched on & post Sept. 1, 2010.

Returns As On 30th August 2022	Classic Opportunities Fund (AUM: ₹ 9,69,189.21 Lakhs)	Frontline Equity Fund (AUM: ₹ 1,52,431.50 Lakhs)	Dynamic Floor Fund II (AUM: ₹ 34,365.97 Lakhs)	Balanced Fund (AUM: ₹ 28,389.25 Lakhs)	Guarantee Fund (AUM: ₹ 532.80 Lakhs)	Kotak Dynamic Bond Fund (AUM: ₹ 1,62,985.72 Lakhs)	Kotak Dynamic Gilt Fund (AUM: ₹ 20,480.25 Lakhs)	Kotak Dynamic Floating Rate Fund (AUM: ₹ 2,119.55 Lakhs)	Money Market Fund (AUM: ₹ 59,809.19 Lakhs)	Discontinued Policy Fund (AUM: ₹ 63,429.18 Lakhs)
1 month	3.8	3.5	1.4	2.5	1.8	1.0	1.1	0.5	0.4	0.4
3 months	8.1	8.1	3.3	5.7	3.7	2.2	2.2	0.9	1.1	0.9
6 months	4.9	4.5	1.4	3.3	2.3	0.6	0.8	1.1	2.0	1.8
1 year	2.7	4.0	2.2	3.2	2.8	1.1	1.2	1.9	3.5	2.3
2 years	25.4	27.6	6.5	16.1	13.2	3.0	2.8	2.8	3.4	3.3
3 years	18.1	19.7	2.9	12.7	9.1	5.4	4.9	3.9	4.1	3.8
4 years	11.6	12.5	3.6	9.9	7.1	7.9	7.7	5.1	4.8	4.4
5 years	11.4	12.7	3.8	9.4	7.4	6.2	6.0	4.7	5.1	4.7
6 years	12.1	12.8	4.8	9.6	7.7	6.5	6.4	5.1	5.4	5.0
7 years	12.4	13.1	5.8	10.1	8.1	7.3	7.3	5.5	5.7	5.3
10 years	15.1	15.3	6.7	11.7	8.3	7.9	7.9	6.8	6.6	6.2
Inception	12.7	12.2	6.1	10.2	7.8	8.1	7.3	6.8	6.6	6.5

Funds available with insurance plans launched Prior to Sept. 1, 2010.

Returns As On 30th August 2022	Kotak Opportunities Fund (AUM: ₹ 1,01,023.81 Lakhs)	Kotak Aggressive Growth Fund (AUM: ₹ 28,891.93 Lakhs)	Kotak Dynamic Growth Fund (AUM: ₹ 6,379.50 Lakhs)	Dynamic Floor Fund (AUM:₹ 64,343.95 Lakhs)	Kotak Dynamic Balanced Fund (AUM: ₹ 1,838.16 Lakhs)
1 month	3.7	3.8	2.8	1.4	2.4
3 months	7.9	9.2	6.6	3.1	5.4
6 months	4.4	6.6	3.6	1.1	4.0
1 year	1.8	4.4	3.9	1.4	2.8
2 years	24.6	25.9	21.2	5.7	13.4
3 years	17.4	18.4	15.5	2.5	10.5
4 years	10.8	11.2	10.9	3.3	8.3
5 years	10.6	11.8	10.7	3.5	8.1
6 years	11.4	11.9	10.9	4.5	8.5
7 years	11.7	12.2	11.3	5.6	9.2
10 years	14.4	14.6	13.3	6.4	11.2
Inception	15.9	15.4	13.9	7.7	12.2

Returns As On 30th August 2022	Kotak Guaranteed Growth Fund (AUM: ₹ 32,980.81 Lakhs)	Kotak Guaranteed Balanced Fund (AUM: ₹ 3,172.61 Lakhs)	Pension Classic Opportunities Fund (AUM: ₹ 2,071.68 Lakhs)	Kotak Pension Opportunities Fund (AUM: ₹136.71 Lakhs)	Pension Frontline Equity Fund (AUM: ₹651.34 Lakhs)	Pension Guarantee Fund (AUM: ₹2,036.74 Lakhs)
1 month	1.4	1.2	3.8	3.4	3.4	1.9
3 months	3.2	2.9	8.2	7.2	7.7	3.8
6 months	1.6	1.2	8.7	5.4	6.6	2.6
1 year	2.4	2.4	6.3	3.5	5.4	1.9
2 years	6.2	5.8	21.0	20.2	22.8	13.2
3 years	0.7	1.9	15.5	15.2	17.1	9.6
4 years	1.0	2.6	9.7	9.4	10.7	7.5
5 years	2.2	3.2	9.9	9.4	11.2	7.7
6 years	3.6	4.4	10.9	10.3	11.5	7.9
7 years	4.9	5.6	11.3	10.8	12.0	8.3
10 years	7.4	7.6	14.4	13.6	14.5	8.5
Inception	10.6	10.1	12.4	11.5	12.2	7.5

FUND PERFORMANCE OF ULIP FUNDS



🔓 Market Outlook 🔓 Fund Performance 🔓 Contents 🔓 Individual Funds 🔓 Group Funds 🚮 < 🔪 🖂

Funds available with insurance plans launched Prior to Sept. 1, 2010.

Returns As On 30th August 2022	Kotak Pension Growth Fund (AUM: ₹ 227.47 Lakhs)	Kotak Pension Floor Fund (AUM: ₹ 228.67 Lakhs)	Pension Floor Fund II (AUM: ₹833.47 Lakhs)	Kotak Pension Balanced Fund (AUM: ₹ 4,093.70 Lakhs)	Pension Balanced Fund II (AUM: ₹ 64.62 Lakhs)	Kotak Pension Bond Fund (AUM: ₹717.40 Lakhs)	Kotak Pension Gilt Fund (AUM: ₹ 180.85 Lakhs)	Kotak Pension Floating Rate Fund (AUM: ₹ 68.82 Lakhs)	Pension Money Market Fund II (AUM: ₹ 238.96 Lakhs)
1 month	1.1	1.8	1.3	1.2	2.1	0.9	0.9	0.4	0.4
3 months	2.6	4.1	3.2	2.7	4.6	2.2	2.2	0.8	1.0
6 months	1.7	2.9	2.2	1.3	3.4	0.2	0.8	0.6	1.8
1 year	2.7	5.2	3.9	2.0	4.2	2.0	2.3	1.6	3.1
2 years	4.8	7.1	6.4	4.7	11.4	3.6	3.6	2.6	2.8
3 years	-0.3	3.1	2.6	1.2	10.6	5.8	5.1	3.8	3.5
4 years	0.3	3.6	3.4	1.9	8.1	8.2	7.9	5.1	4.4
5 years	1.6	3.8	3.7	2.7	8.0	6.4	6.1	4.7	4.7
6 years	3.0	4.7	4.7	3.9	8.4	6.7	6.5	5.1	5.1
7 years	4.4	5.8	5.8	5.2	9.2	7.5	7.4	5.5	5.5
10 years	7.0	6.6	6.7	7.3	11.1	8.0	8.0	6.8	6.4
Inception	8.0	5.9	6.1	10.0	9.5	8.2	7.4	6.8	6.5

FUND PERFORMANCE OF ULIP FUNDS



🖺 Market Outlook 🔓 Fund Performance 🔓 Contents 🔓 Individual Funds 🔓 Group Funds 🚮 < 🔪 🖂

KOTAK GROUP PLANS

Returns As On 30th August 2022	Kotak Group Dynamic Floor Fund (AUM: ₹ 429.87 Lakhs)	Kotak Group Balanced Fund (AUM: ₹ 1,46,694.41 Lakhs)	Kotak Group Bond Fund (AUM: ₹ 2,44,766.47 Lakhs)	Kotak Group Gilt Fund (AUM: ₹12,141.31 Lakhs)	Kotak Group Floating Rate Fund (AUM: ₹ 8,976.78 Lakhs)	Kotak Group Money Market Fund (AUM:₹3.42 Lakhs)	Kotak Group Secure Capital Fund (AUM: ₹ 70,083.17 Lakhs)	Kotak Group Prudent Fund (AUM: ₹ 20,842.39 Lakhs)
1 month	0.8	2.5	1.0	1.2	0.5	-0.1	1.0	1.4
3 months	2.0	5.8	2.2	2.3	1.0	0.0	2.2	3.2
6 months	0.9	3.5	0.9	1.0	1.2	0.7	0.8	2.0
1 year	1.9	3.6	1.6	1.7	2.3	0.6	1.4	2.3
2 years	4.0	16.9	3.5	3.2	3.2	6.0	3.4	7.3
3 years	2.0	14.0	6.0	5.2	4.3	9.0	5.8	8.0
4 years	3.4	11.0	8.4	8.0	5.6	7.6	8.2	9.1
5 years	3.5	10.4	6.7	6.3	5.2	7.0	6.5	n.a
6 years	4.4	10.5	7.0	6.6	5.6	6.6	6.8	n.a
7 years	5.5	11.0	7.8	7.6	6.0	6.5	7.6	n.a
10 years	6.5	12.5	8.4	8.2	7.3	n.a	8.2	n.a
Inception	5.9	13.0	8.7	7.6	7.3	7.0	8.5	9.2

KOTAK FIXED MATURITY PLANS

Returns As On 30th August 2022	Kotak Group Short Term Bond Fund (AUM: ₹ 47,219.59 Lakhs)
1 month	0.5
3 months	1.5
6 months	1.1
1 year	2.0
2 years	3.3
3 years	4.8
4 years	6.1
5 years	5.6
6 years	5.9
7 years	n.a
10 years	n.a
Inception	6.3

KOTAK PRIVILEDEGE ASSURANCE PLANS

Returns As On 30th August 2022	Kotak Advantage Multiplier Fund II (AUM: ₹ 0.44 Lakhs)
1 month	0.6
3 months	1.5
6 months	-1.0
1 year	-1.7
2 years	-0.3
3 years	0.9
4 years	2.4
5 years	2.0
6 years	2.2
7 years	2.5
10 years	3.4
Inception	4.2

Returns less than or equal to a year are absolute. Returns greater than a year are compounded annualised.

NO. OF FUNDS MANAGED BY FUND MANAGER								
Sr No.	Fund Manager	Equity	Debt	Balanced				
1	Manoj Bharadwaj	7	15	18				
2	Hemant Kanawala	5	NA	9				
3	Rohit Agarwal	2	NA	9				

Mr. Manoj Bharadwaj – Debt Fund Manager

Mr. Manoj Bharadwaj has over 18 years of experience in financial markets. Prior to joining Kotak Life in March 2022, he worked with ICICI Bank for over 15 years. Over the past decade, he was involved in trading various instruments in the fixed income space. At Kotak Life, his key responsibilities include management of fixed income portfolios in Unit Linked portfolios. He has completed his B.Com from Mumbai University and MMS in Finance from SIES College of Management Studies.

Mr. Hemant Kanawala – Head Equities

Mr. Kanawala has over 24 years of experience in capital markets, of which 19 years has been with Kotak Group. While in Kotak he has managed Funds in PMS, Offshore and Life Insurance

Mr. Kanawala has done PGDBM, IIM Lucknow (1995) and BE, Mumbai University (1993)

Mr. Rohit Agarwal – Equity Fund Manager

Mr. Rohit Agarwal has over 10 years of experience in capital markets, looks at the Unit Linked Equity funds at Kotak Life Insurance. Before joining Kotak in 2011, Mr. Agarwal was associated with JP Morgan for about 6 years. Rohit is a Bachelor of Commerce (2001) and has done PGDBM, Symbiosis Pune (2005).

PRODUCT - FUND MATRIX*



🖺 Market Outlook 🔓 Fund Performance 🔓 Contents 🔓 Individual Funds 🔓 Group Funds 🚮 < 🔪 🖂

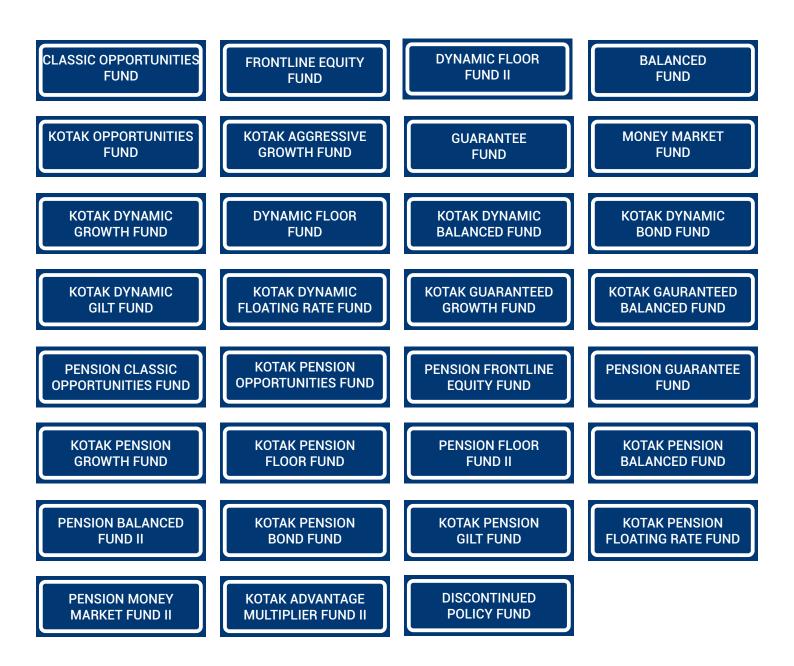
		Kotak Wealth Insurance	Kotak Ace Investment	Kotak Single Invest Advantage	Kotak Headstart Child Assure	Kotak Platinum	Kotak Invest Maxima
	Classic Opportunities Fund	\checkmark	\checkmark	\checkmark	✓	\checkmark	\checkmark
	Frontline Equity Fund	\checkmark	\checkmark	\checkmark	✓	\checkmark	\checkmark
	Balanced Fund	\checkmark	\checkmark	×	✓	\checkmark	\checkmark
Funds	Dynamic Bond Fund	\checkmark	\checkmark	\checkmark	\checkmark	\checkmark	\checkmark
Fur	Dynamic Floating Rate Fund	\checkmark	\checkmark	×	✓	\checkmark	×
	Money Market Fund	\checkmark	\checkmark	\checkmark	\checkmark	\checkmark	\checkmark
	Dynamic Gilt Fund	\checkmark	\checkmark	\checkmark	✓	\checkmark	×
	Discontinued Policy Fund	\checkmark	\checkmark	\checkmark	✓	\checkmark	\checkmark

*currently active plans

INDIVIDUAL FUNDS



Survey Outlook Survey Fund Performance Contents Survey Individual Funds Survey Group Funds A Survey Survey



INDIVIDUAL FUND CLASSIC OPPORTUNITIES FUND

(ULIF-033-16/12/09-CLAOPPFND-107)

🖞 Market Outlook 🖞 Fund Performance 🦉 Contents 🖞 Individual Funds 🖞 Group Funds 🚮 🔇 🔪 🖂

Investment Objective

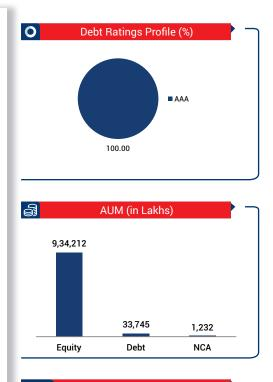
Aims to maximize opportunity for you through long-term capital growth, by holding a significant portion in a diversified and flexible mix of large / medium sized company equities

Date of Inception	on T
16 th December 2009	
AUM (in Lakhs)
9,69,189.21	
₹ NAV	Γ
45.4744	
Rund Manager	ر
Equity : Hemant Kanaw Debt : Manoj Bharadv	
Benchmark Deta	
Equity - 100% (BSE 200)	

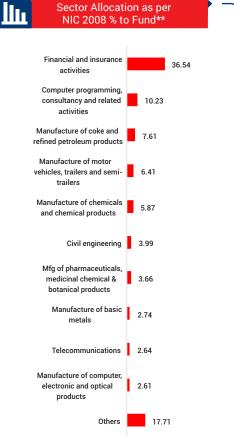
C	Asset Allocation		
	Approved (%)	Actual (%)	
Equity	75 - 100	96	
Gsec / Debt	00 - 25	0	
MMI / Others	00 - 25	4	

1	Performance	Meter
	Classic Opportunities Fund (%)	Benchmark (%)
1 month	3.8	4.5
3 months	8.1	8.7
6 months	4.9	7.6
1 year	2.7	5.6
2 years	25.4	27.4
3 years	18.1	19.2
4 years	11.6	11.5
5 years	11.4	12.5
6 years	12.1	12.9
7 years	12.4	12.7
10 years	15.1	13.9
Inception	12.7	10.8
	ormance is not of future perfo	

🗐 Portfolio	
Holdings	% to Fund
Equity	96.39
ICICI Bank Ltd	7.83
Reliance Industries Ltd	7.61
HDFC Bank Ltd	5.43
Infosys Ltd	5.30
State Bank of India	4.43
Larsen And Toubro Ltd	3.25
Kotak Banking ETF - Dividend Payout Option	3.10
Axis Bank Ltd	2.95
Mahindra & Mahindra Ltd	2.69
Bharti Airtel Ltd	2.64
UltraTech Cement Ltd	2.50
Maruti Suzuki India Ltd	2.42
Bajaj Finance Ltd	2.37
Tata Consultancy Services Ltd	2.28
SBI Life Insurance Company Ltd	2.05
Hindustan Unilever Ltd	1.91
Hindalco Industries Ltd	1.63
I T C Ltd	1.58
S R F Ltd	1.54
Housing Development Finance Corp. Ltd	1.53
Others	31.34
MMI	3.48
NCA	0.13



kotak life





INDIVIDUAL FUND FRONTLINE EQUITY FUND

(ULIF-034-17/12/09-FRLEQUFND-107)

🚡 Market Outlook 🔓 Fund Performance 🔓 Contents 🔓 Individual Funds 🔓 Group Funds 🚮 🔇 🔪 🖂

Investment Objective

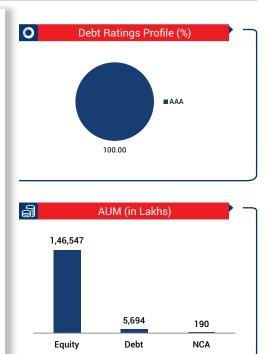
Aims for a high level of capital growth for you, by holding a significant portion in large sized company equities

		_
*	Date of Inception	ך 📘
17 th Dece	mber 2009	J
A state of the	AUM (in Lakhs)	ך 📘
1,52,431.	50	J
₹	NAV	ך 📘
43.2674		J
111	Fund Manager	ר 📘
Equity :	Rohit Agarwal	ך 🕨
Equity : Debt :	Rohit Agarwal Manoj Bharadwaj	
Equity : Debt :	Rohit Agarwal	
Equity : Debt :	Rohit Agarwal Manoj Bharadwaj	
Equity : Debt :	Rohit Agarwal Manoj Bharadwaj enchmark Details	
Equity : Debt : Equity - 1	Rohit Agarwal Manoj Bharadwaj enchmark Details	
Equity : Debt : Equity - 1	Rohit Agarwal Manoj Bharadwaj enchmark Details 00% (BSE 100) Modified Duration	


C	Asset Allocation		
	Approved (%)	Actual (%)	
Equity	60 - 100	96	
Gsec / Debt	00 - 40	0	
MMI / Others	00 - 40	4	

.	A Performance Meter		
	Frontline Equity Fund (%)	Benchmark (%)	
1 month	3.5	3.9	
3 months	8.1	7.9	
6 months	4.5	6.9	
1 year	4.0	4.9	
2 years	27.6	26.0	
3 years	19.7	17.8	
4 years	12.5	11.0	
5 years	12.7	12.1	
6 years	12.8	12.4	
7 years	13.1	12.2	
10 years	15.3	13.2	
Inception	12.2	10.3	
	ormance is not of future perfo		

🗐 Portfolio	
Holdings	% to Fund
Equity	96.14
ICICI Bank Ltd	8.18
Reliance Industries Ltd	7.21
Infosys Ltd	5.88
Axis Bank Ltd	3.81
Maruti Suzuki India Ltd	3.59
State Bank of India	3.27
HDFC Bank Ltd	3.24
I T C Ltd	3.07
ICICI Prudential Bank ETF Nifty Bank Index	3.02
SBI ETF Nifty Bank	2.99
Kotak Banking ETF - Dividend Payout Option	2.92
Hindustan Unilever Ltd	2.81
Larsen And Toubro Ltd	2.79
Bajaj Finance Ltd	2.55
Mahindra & Mahindra Ltd	2.45
UltraTech Cement Ltd	2.29
Tata Consultancy Services Ltd	2.26
SBI Life Insurance Company Ltd	2.11
S R F Ltd	1.89
Bharti Airtel Ltd	1.55
Others	28.26
ММІ	3.74
NCA	0.12



kotak life



INDIVIDUAL FUND DYNAMIC FLOOR FUND II

(ULIF-035-17/12/09-DYFLRFND2-107)

📱 Market Outlook 🔓 Fund Performance 📲 Contents 🗳 Individual Funds 🗳 Group Funds 🚮 🔍 🔪 🖂

Investment Objective

Aims to provide you with stable long-term inflation beating growth over medium to long-term and defend your capital against short-term capital shocks.

*	Date of Ince	ption	- •
17 th Dee	cember 2009		
٤	AUM (in La	khs)	
34,365.	97		
			_
₹	NAV		
21.2769	€		
ж	Fund Mana	-	-
Equity : Debt :	Rohit Agar Manoj Bha		
DEDC.		auwaj	_
ন্ত	Benchmark D) etails	
	37.5% (Nifty);		
Debt - 6	52.5% (Crisil Cor	nposite Bon	d)
	Mark Day		-
Debt &	Modified Du	ation	
	Instruments :	3.65	
œ	Asset Alloca	ation	
	Approved (%)	Actual (%)	
Equity	00 - 75	20	
Gsec / Debt	00 - 100	70	

	Performance	Meter
	Dynamic Floor Fund II (%)	Benchmark (%)
1 month	1.4	2.2
3 months	3.3	4.4
6 months	1.4	2.7
1 year	2.2	3.1
2 years	6.5	11.7
3 years	2.9	10.8
4 years	3.6	9.6
5 years	3.8	9.1
6 years	4.8	9.4
7 years	5.8	9.7
10 years	6.7	10.2
Inception	6.1	9.1
	ormance is not of future perfo	

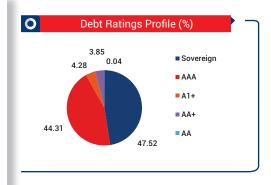
00 - 40

10

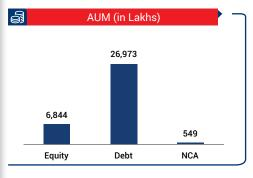
MMI /


Others

Portfolio	
Holdings	% to Fund
Equity	19.92
ICICI Bank Ltd	1.78
Reliance Industries Ltd	1.45
Infosys Ltd	1.31
Axis Bank Ltd	0.80
State Bank of India	0.73
Maruti Suzuki India Ltd	0.71
SBI ETF Nifty Bank	0.66
Hindustan Unilever Ltd	0.63
ICICI Prudential Bank ETF Nifty Bank Index	0.59
Kotak Banking ETF - Dividend Payout Option	0.56
Mahindra & Mahindra Ltd	0.56
HDFC Bank Ltd	0.56
Larsen And Toubro Ltd	0.55
T C Ltd	0.52
Tata Consultancy Services Ltd	0.51
Bajaj Finance Ltd	0.51
UltraTech Cement Ltd	0.50
SBI Life Insurance Company Ltd	0.44
S R F Ltd	0.40
Bharti Airtel Ltd	0.35
Others	5.81
G-Sec	43.29
7.38% GOI - 20.06.2027	5.68
5.54% GOI - 17.01.2032	5.37
7.54% GOI - 23.05.2036	3.71
1.44% INFLATION INDEX GS 2023	2.96
3.54% REC - 15.11.2028	2.58
5.79% GOI - 26.12.2029	2.49
7.26% GOI - 22.08.2032	2.33
7.10% GOI - 18.04.2029	1.87
6.24% MH SDL - 11.08.2026	1.54
6.79% GOI - 15.05.2027	0.89
Others	13.86
Corporate Debt	27.13
3.56% REC - 29.11.2028	2.36
7.25% HDFC - 17.06.2030	1.54
3.55% HDFC - 27.03.2029	1.54
7.85% PFC - 03.04.2028	1.52
7.38% Cholamandalam Invest and Fin co Ltd - 31.07.2024	1.33
7.34% NHB - 07.08.2025	0.94
7.05% Embassy Office Parks REIT - 18.10.2026	0.92
5.25% Cholamandalam Invest and Fin co ltd - 21.02.2024	0.91
7.09% HDB Financial services Ltd - 17.04.2023	0.82
9.39% LIC Housing Finance - 23.08.2024 - P - 26.08.15	0.78
Others	14.46
MMI	8.07
NCA	1.60



kotak life





INDIVIDUAL FUND BALANCED FUND

(ULIF-037-21/12/09-BALKFND-107)

📱 Market Outlook 🔓 Fund Performance 📲 Contents 🖺 Individual Funds 🔓 Group Funds 🚮 🔇 🔪 🖂

kotak life

Investment Objective

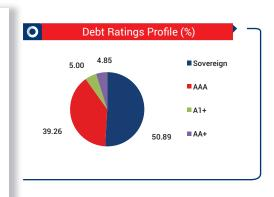
Aims for moderate growth for you by holding a diversified mix of equities and fixed interest instruments.

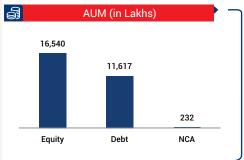
	Date of Inception
21 st De	cember 2009
₹ ₹	AUM (in Lakhs)
28,389.	25
-	
R	NAV
34.188	2
<u>.</u>	Fund Manager
Equity :	5
Debt :	Manoj Bharadwaj
≜	Benchmark Details
	· 60% (BSE 100);
	40% (Crisil Composite Bond)
Ð	Modified Duration
Debt &	
Market	Instruments : 3.71


œ	Asset Allocation	
	Approved (%)	Actual (%)
Equity	30 - 60	58
Gsec / Debt	20 - 70	33
MMI / Others	00 - 40	9

A Performance Meter		
	Balanced Fund (%)	Benchmark (%)
1 month	2.5	2.9
3 months	5.7	5.9
6 months	3.3	4.5
1 year	3.2	4.2
2 years	16.1	17.0
3 years	12.7	13.7
4 years	9.9	10.3
5 years	9.4	10.3
6 years	9.6	10.6
7 years	10.1	10.8
10 years	11.7	11.5
Inception	10.2	9.7
Past performance is not necessarily indicative of future performance		

Holdings	% to Fund
Equity	58.26
CICI Bank Ltd	5.04
Reliance Industries Ltd	4.44
nfosys Ltd	3.69
Axis Bank Ltd	2.27
Maruti Suzuki India Ltd	2.27
State Bank of India	1.98
	1.98
SBI ETF Nifty Bank	
T C Ltd	1.80
Hindustan Unilever Ltd	1.77
Kotak Banking ETF - Dividend Payout Option	1.74
CICI Prudential Bank ETF Nifty Bank Index	1.66
Larsen And Toubro Ltd	1.66
HDFC Bank Ltd	1.57
Mahindra & Mahindra Ltd	1.49
Tata Consultancy Services Ltd	1.45
JltraTech Cement Ltd	1.42
Bajaj Finance Ltd	1.34
SBI Life Insurance Company Ltd	1.26
S R F Ltd	1.15
Bharti Airtel Ltd	0.98
Others	17.56
3-Sec	23.53
7.38% GOI - 20.06.2027	3.15
7.54% GOI - 23.05.2036	3.10
5.54% GOI - 17.01.2032	2.56
7.26% GOI - 22.08.2032	2.04
5.42% NABARD - 25.11.2030	1.13
7.10% GOI - 18.04.2029	1.09
5.24% MH SDL - 11.08.2026	1.07
3.15% GOI FCI Bonds - 16.10.22	0.88
5.95% GOI - 16.12.2061	0.77
3.54% REC - 15.11.2028	0.60
Others	7.13
Corporate Debt	8.99
.38% Cholamandalam Invest and Fin co Ltd - 11.07.2024	0.91
7.34% NHB - 07.08.2025	0.60
7.05% Embassy Office Parks REIT - 18.10.2026	0.56
5.25% Cholamandalam Invest and Fin co ltd - 21.02.2024	0.55
65% Bajaj Finance Ltd - 10.05.2024	0.55
8.56% REC - 29.11.2028	0.53
7.09% HDB Financial services Ltd - 17.04.2023	0.46
5.78% HDFC - 25.11.2025	0.41
7.40% Muthoot Finance Ltd - 05.01.2024	0.39
7.85% PFC - 03.04.2028	0.36
Dthers	3.68
	8.40
NCA	0.82







INDIVIDUAL FUND KOTAK OPPORTUNITIES FUND

(ULIF-029-02/10/08-OPPFND-107)

🚡 Market Outlook 🔓 Fund Performance 🔓 Contents 🔓 Individual Funds 🔓 Group Funds 🚮 🔇 🔪 🖂

Investment Objective

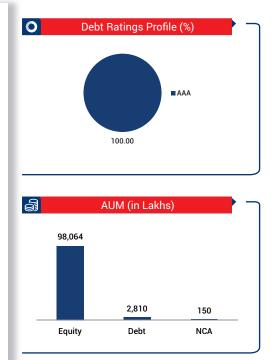
Aims to maximize opportunity for long term capital growth, by holding a significant portion in a diversified and flexible mix of large/medium sized company equities.

	Date of Inception	ך ן
02 nd Octo	ber 2008	J
٤	AUM (in Lakhs)	ר 🕨
1,01,023.	81	J
₹	NAV	ר 🕨
77.5893		J
Hr.	Fund Manager	ר 🕨
Equity :	Hemant Kanawala	
Debt :	Manoj Bharadwaj	
		_
<u>т</u> е	Benchmark Details	ך 🕇
Equity - 1	00% (BSE 200)	
	. ,	
	Modified Duration	
Debt & M		
Market Ir	nstruments : 0.01	

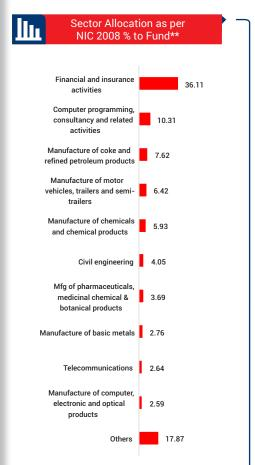
C	Asset Allocation	
	Approved (%)	Actual (%)
Equity	75 - 100	97
Gsec / Debt	00 - 25	0
MMI / Others	00 - 25	3

Performance Meter		
	Opportunities Fund (%)	Benchmark (%)
1 month	3.7	4.5
3 months	7.9	8.7
6 months	4.4	7.6
1 year	1.8	5.6
2 years	24.6	27.4
3 years	17.4	19.2
4 years	10.8	11.5
5 years	10.6	12.5
6 years	11.4	12.9
7 years	11.7	12.7
10 years	14.4	13.9
Inception	15.9	12.0
Past performance is not necessarily indicative of future performance		

Portfolio		
Holdings	% to Fund	
Equity	97.07	
ICICI Bank Ltd	7.84	
Reliance Industries Ltd	7.62	
HDFC Bank Ltd	5.47	
Infosys Ltd	5.33	
State Bank of India	4.44	
Larsen And Toubro Ltd	3.27	
Kotak Banking ETF - Dividend Payout Option	3.14	
Axis Bank Ltd	2.99	
Mahindra & Mahindra Ltd	2.70	
Bharti Airtel Ltd	2.64	
UltraTech Cement Ltd	2.53	
Maruti Suzuki India Ltd	2.42	
Bajaj Finance Ltd	2.42	
Tata Consultancy Services Ltd	2.25	
SBI Life Insurance Company Ltd	2.05	
Hindustan Unilever Ltd	1.94	
Hindalco Industries Ltd	1.63	
I T C Ltd	1.58	
S R F Ltd	1.57	
Housing Development Finance Corp. Ltd	1.56	
Others	31.67	
ММІ	2.78	
NCA	0.15	



kotak life



INDIVIDUAL FUND KOTAK AGGRESSIVE GROWTH FUND

(ULIF-018-13/09/04-AGRGWTFND-107)

🚡 Market Outlook 🔓 Fund Performance 🗳 Contents 🔓 Individual Funds 🗳 Group Funds 🚮 < 🔪 🖂

kotak life

Investment Objective


Aims for a high level of capital growth by holding a significant portion in large sized company equities.

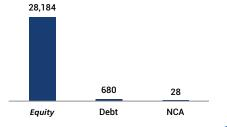
🛗 Date of Inception	ר
13th September 2004	J
AUM (in Lakhs)	ר
28,891.93	J
₹ NAV	٦
130.2271	
😃 Fund Manager	ר
	- L
Equity : Rohit Agarwal	
Equity : Rohit Agarwal Debt : Manoj Bharadwaj	J
Debt : Manoj Bharadwaj	J
	ן ר
Debt : Manoj Bharadwaj)]
Debt : Manoj Bharadwaj]
Debt : Manoj Bharadwaj	
Debt : Manoj Bharadwaj)]]


œ	Asset Allocation	
	Approved (%)	Actual (%)
Equity	60 - 100	98
Gsec / Debt	00 - 40	0
MMI / Others	00 - 40	2

1	Performance Meter		
		Aggressive Growth Fund (%)	Benchmark (%)
1 mont	h	3.8	3.9
3 mont	hs	9.2	7.9
6 mont	hs	6.6	6.9
1 year		4.4	4.9
2 years		25.9	26.0
3 years		18.4	17.8
4 years		11.2	11.0
5 years		11.8	12.1
6 years		11.9	12.4
7 years		12.2	12.2
10 year	s	14.6	13.2
Inceptio	on	15.4	13.3
Past performance is not necessarily indicative of future performance			

Portfolio			
Holdings	% to Fund		
Equity	97.55		
ICICI Bank Ltd	8.76		
Reliance Industries Ltd	8.15		
Infosys Ltd	6.24		
Kotak Banking ETF - Dividend Payout Option	4.01		
Axis Bank Ltd	3.92		
State Bank of India	3.52		
Maruti Suzuki India Ltd	3.38		
Larsen And Toubro Ltd	3.07		
Hindustan Unilever Ltd	3.03		
ICICI Prudential Bank ETF Nifty Bank Index	2.98		
SBI ETF Nifty Bank	2.97		
I T C Ltd	2.70		
Mahindra & Mahindra Ltd	2.67		
HDFC Bank Ltd	2.53		
Tata Consultancy Services Ltd	2.24		
Bajaj Finance Ltd	2.22		
Housing Development Finance Corp. Ltd	2.17		
UltraTech Cement Ltd	2.10		
S R F Ltd	2.07		
SBI Life Insurance Company Ltd	2.00		
Others	26.83		
ММІ	2.35		
NCA	0.10		







INDIVIDUAL FUND

GUARANTEE FUND

(ULIF-048-05/02/10-GRTFND-107)

🚡 Market Outlook 🔓 Fund Performance 🔓 Contents 🔓 Individual Funds 🔓 Group Funds 🚮 🔇 🔪 🖂

Investment Objective

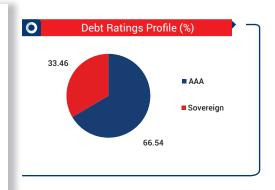
Aims to provide stable, long-term inflation beating growth over medium to long-term and defend capital against short-term capital shocks

	Date of Inception	•
05 th Febr	uary 2010	
~		
Č	AUM (in Lakhs)	
532.80		
-		_
र	NAV	
25.7960		
<u>111</u>	Fund Manager	•
Equity :	Hemant Kanawal	la
Debt :	Manoj Bharadwa	j
Ф В	enchmark Details	s 🎽
	7.5% (Nifty);	
Debt - 62.	5% (Crisil Composite	Bond)
	Modified Duration	
Debt & M Market Ir	oney struments :	1.75
widi kel li	1511 UITIETILS .	1.75
G	Asset Allocation	

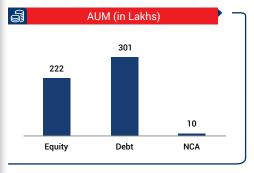
G	Asset Allocation	
	Approved (%)	Actual (%)
Equity	00 - 75	42
Gsec / Debt	00 - 100	41
MMI / Others	00 - 100	17


Performance Meter		
	Guarantee Fund (%)	Benchmark (%)
1 month	1.8	2.2
3 months	3.7	4.4
6 months	2.3	2.7
1 year	2.8	3.1
2 years	13.2	11.7
3 years	9.1	10.8
4 years	7.1	9.6
5 years	7.4	9.1
6 years	7.7	9.4
7 years	8.1	9.7
10 years	8.3	10.2
Inception	7.8	9.4
Past performance is not necessarily indicative of future performance		

Loldingo	
Holdings	% to Fund
Equity	41.63
Reliance Industries Ltd	3.74
HDFC Bank Ltd	3.04
Infosys Ltd	2.91
ICICI Bank Ltd	2.88
Housing Development Finance Corp. Ltd	2.07
Tata Consultancy Services Ltd	1.77
I T C Ltd	1.75
Hindustan Unilever Ltd	1.53
Larsen And Toubro Ltd	1.53
Bharti Airtel Ltd	1.26
Asian Paints Ltd	0.99
State Bank of India	0.95
Axis Bank Ltd	0.93
Bajaj Finance Ltd	0.91
Maruti Suzuki India Ltd	0.90
Mahindra & Mahindra Ltd	0.90
Sun Pharmaceuticals Ltd	0.74
Titan Industries Ltd	0.64
Power Grid Corporation of India Ltd	0.60
National Thermal Power Corporation Ltd	0.60
Others	10.99
G-Sec	20.80
1.44% INFLATION INDEX GS 2023	8.73
7.10% PFC - 11.01.2027	1.87
9.72% PN SDL - 28.08.2023	0.80
8.90% KA SDL - 19.12.2022	0.67
8.30% Fertilizer Co GOI - 07.12.23	0.61
8.58% GJ SDL - 23.01.2023	0.30
8.72% TN SDL -19.09.2026	0.30
8.84% PN SDL - 11.06.2024	0.29
7.04% GJ SDL - 07.08.2026	0.28
6.65% Fertilizer Co GOI - 29.01.23	0.28
Others	6.67
Corporate Debt	19.80
7.85% PFC - 03.04.2028	5.77
9.30% PGC - 28.06.2024	2.44
9.39% LIC Housing Finance - 23.08.2024 - P - 26.08.15	1.95
9.24% LIC Housing Finance - 30.09.2024	1.94
8.57% REC - 21.12.2024	1.94
7.95% REC - 12.03.2027	1.93
7.63% PFC - 14.08.2026	1.90
7.83% LIC Housing Finance - 25.09.2026 P 26.11.2020	1.87
8.49% NTPC - 25.03.2025	0.05
5.50% Britannia Industries Ltd - 03.06.2024	0.01
MMI	15.95



kotak life





INDIVIDUAL FUND

MONEY MARKET FUND

(ULIF-041-05/01/10-MNMKKFND-107)

🔓 Market Outlook 🔓 Fund Performance 🔓 Contents 🔓 Individual Funds 🗳 Group Funds 🚮 🗶 🗩 🖂



Investment Objective

05 th Jan	Date of Ince uary 2010	ption		Portfolio * to Fund	Profile (%)
			4.24	-3.14	Sover
59,809. ⁻	AUM (in La	khs)	41.08		■ A1+
	NAV	-			AAA 54.68
X 22.5784			_		54.00
R					
	Fund Mana		AUM (i		Lakhs)
Debt :	Manoj Bha	radwaj			
Д с	Benchmark I	Details	61,687		
Equity -	0% (NA); 00% (CRISIL Li				
Dept - I	uu (unioil Li	yuiu)			
	Modified Du	ration 🔷 🗖			NCA
Debt & I Market	Money Instruments :	0.59	Debt		-1,878
9	Asset Alloc		Sector Allo NIC 2008		tion as per to Fund**
	Approved (%)	Actual (%)			
1MI / thers	100	100			
		_	Govt. of India		
1	Performance	Meter			
1	Performance Money Market Fund (%)				
	Money Market Fund	Benchmark			
l month	Money Market Fund (%) 0.4	Benchmark (%)	Financial and insurance activities		42.
I month 3 months	Money Market Fund (%) 0.4 1.1	Benchmark (%) 0.5			42.
month months omonths	Money Market Fund (%) 0.4 1.1	Benchmark (%) 0.5 1.3			42.
I month 3 months 5 months I year	Money Market Fund (%) 0.4 1.1 2.0	Benchmark (%) 0.5 1.3 2.3			42.
I month 3 months 6 months 1 year 2 years	Money Market Fund (%) 0.4 1.1 2.0 3.5	Benchmark (%) 0.5 1.3 2.3 4.1	activities Manufacture of coke and		42.
month months months months year years years	Money Market Fund (%) 0.4 1.1 2.0 3.5 3.4	Benchmark (%) 0.5 1.3 2.3 4.1 3.9	activities		
month 8 months 6 months 9 year 9 years 8 years 4 years	Money Market Fund (%) 0.4 1.1 2.0 3.5 3.4 4.1	Benchmark (%) 0.5 1.3 2.3 4.1 3.9 4.4	activities Manufacture of coke and		
month months months year years years years years	Money Market Fund (%) 0.4 1.1 2.0 3.5 3.4 4.1 4.8	Benchmark (%) 0.5 1.3 2.3 4.1 3.9 4.4 5.1	activities Manufacture of coke and		
month months months year years years years years years years	Money Market Fund (%) 0.4 1.1 2.0 3.5 3.4 4.1 4.8 5.1	Benchmark (%) 0.5 1.3 2.3 4.1 3.9 4.4 5.1 5.5	activities Manufacture of coke and refined petroleum products		4.14
1 month 3 months 6 months 1 year 2 years 3 years 4 years 5 years 6 years 7 years 10 years	Money Market Fund (%) 0.4 1.1 2.0 3.5 3.4 4.1 4.8 5.1 5.4	Benchmark (%) 0.5 1.3 2.3 4.1 3.9 4.4 5.1 5.5 5.7	activities Manufacture of coke and		

INDIVIDUAL FUND KOTAK DYNAMIC GROWTH FUND

(ULIF-012-27/06/03-DYGWTFND-107)

🖫 Market Outlook 🕞 Fund Performance 📲 Contents 🔓 Individual Funds 🔓 Group Funds 🚮 < 🔪 🖂

Investment Objective

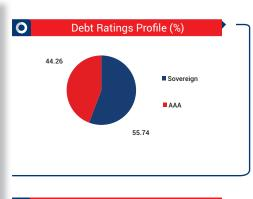
Aims for a high level of capital growth by holding a significant portion in large sized company equities.

1	Date of Inception	
27 th June	2003	
	AUM (in Lakhs)	
6,379.50		
F	NAV	
122.1961		_
L	Fund Manager	
Equity : Debt :	Rohit Agarwal Manoj Bharadwaj	
B	enchmark Details	
	0% (BSE 100); % (Crisil Composite Bon	d)
	Nodified Duration	
Debt & Mo Market In	oney struments : 3.62	

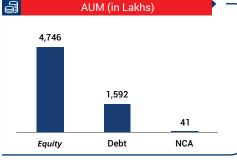
œ	Asset Allocation	
	Approved (%)	Actual (%)
Equity	40 - 80	74
Gsec / Debt	20 - 60	22
MMI / Others	00 - 40	4

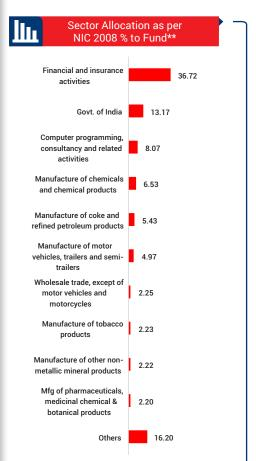
Performance Meter		
	Kotak Dynamic Growth Fund (%)	Benchmark (%)
1 month	2.8	3.4
3 months	6.6	6.9
6 months	3.6	5.8
1 year	3.9	4.6
2 years	21.2	21.5
3 years	15.5	15.9
4 years	10.9	10.7
5 years	10.7	11.2
6 years	10.9	11.6
7 years	11.3	11.6
10 years	13.3	12.4
Inception	13.9	13.1
Past performance is not necessarily indicative of future performance		

Portfolio		
Holdings	% to Fund	
Equity	74.40	
ICICI Bank Ltd	6.52	
Reliance Industries Ltd	5.43	
Infosys Ltd	4.72	
Axis Bank Ltd	2.94	
State Bank of India	2.73	
Maruti Suzuki India Ltd	2.70	
ICICI Prudential Bank ETF Nifty Bank Index	2.45	
SBI ETF Nifty Bank	2.40	
HDFC Bank Ltd	2.25	
Hindustan Unilever Ltd	2.25	
I T C Ltd	2.23	
Larsen And Toubro Ltd	2.12	
Mahindra & Mahindra Ltd	2.04	
Bajaj Finance Ltd	1.91	
Tata Consultancy Services Ltd	1.85	
UltraTech Cement Ltd	1.79	
SBI Life Insurance Company Ltd	1.66	
S R F Ltd	1.47	
Bharti Airtel Ltd	1.34	
P I Industries Ltd	1.25	
Others	22.33	
G-Sec	14.59	
7.59% GOI - 11.01.2026	1.60	
6.67% GOI - 15.12.2035	1.49	
7.16% GOI - 20.09.2050	1.35	
5.74% GOI - 15.11.2026	0.95	
8.17% GOI - 01.12.2044	0.92	
6.79% GOI - 15.05.2027	0.84	
6.65% Fertilizer Co GOI - 29.01.23	0.78	
8.30% GOI - 02.07.2040	0.68	
8.70% REC - 28.09.2028	0.67	
7.72% GOI - 26.10.2055	0.62	
Others	4.67	
Corporate Debt	7.08	
7.20% HDFC - 13.04.2023	5.78	
8.56% REC - 29.11.2028	0.50	
8.65% PFC - 28.12.2024	0.49	
9.02% REC - 19.11.2022	0.32	
MMI	3.29	
NCA	0.64	



kotak life





INDIVIDUAL FUND DYNAMIC FLOOR FUND

(ULIF-028-14/11/06-DYFLRFND-107)

🖺 Market Outlook 🔓 Fund Performance 🔓 Contents 🔓 Individual Funds 🔓 Group Funds 🚮 🔇 🔪 🖂

Investment Objective

Aims to provide you with stable long-term inflation beating growth over medium to long-term and defend your capital against short-term capital shocks.

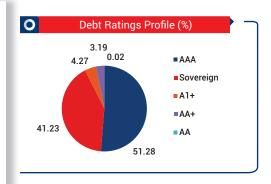
U=U E===	Date of Inception
14 th N	ovember 2006
ě	AUM (in Lakhs)
64,343	3.95
₹	NAV
32.49	79
<u>u</u>	Fund Manager
Equity Debt :	9
₹ To	Benchmark Details
	r - 37.5% (Nifty); 62.5% (Crisil Composite Bond)
9	Modified Duration
	Money Money 3.62
	Asset Allocation

Asset Allocation		
	Approved (%)	Actual (%)
Equity	00 - 75	19
Gsec / Debt	00 - 100	65
MMI / Others	00 - 40	16

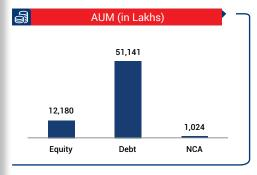
A Performance Meter		
	Dynamic Floor Fund (%)	Benchmark (%)
1 month	1.4	2.2
3 months	3.1	4.4
6 months	1.1	2.7
1 year	1.4	3.1
2 years	5.7	11.7
3 years	2.5	10.8
4 years	3.3	9.6
5 years	3.5	9.1
6 years	4.5	9.4
7 years	5.6	9.7
10 years	6.4	10.2
Inception	7.7	9.0

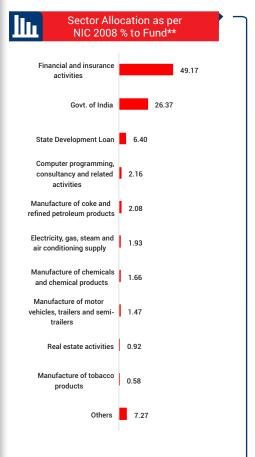
NAV			State Bank of India
		-	Maruti Suzuki India
			SBI ETF Nifty Bank
		-	Hindustan Unilever
d Mana			
hit Agarı noj Bha		-	Mahindra & Mahind
noj bria	laamaj		ICICI Prudential Bar
nmark D	otaile	-	
(Nifty);	Jetans	-	HDFC Bank Ltd Kotak Banking ETF
	nposite Bon	d)	Larsen And Toubro
	-		Tata Consultancy S
fied Du	ration		UltraTech Cement L
		-	SBI Life Insurance (
nents :	3.62		S R F Ltd
			Bharti Airtel Ltd
t Alloca	ation	רי	Titan Industries Ltd
ved (%)	Actual (%)	-	Others
75			G-Sec
- 75	19		7.38% GOI - 20.06.2
100	65	-	6.54% GOI - 17.01.2
		-	6.79% GOI - 26.12.2
- 40	16		7.54% GOI - 23.05.2
			7.26% GOI - 22.08.2
			8.54% REC - 15.11.2
mance	Meter	רי	7.10% GOI - 18.04.2
iamic oor	Benchmark		1.44% INFLATION II
id (%)	(%)		6.99% UP SDL - 27.1
.4	2.2		6.45% REC - 07.01.2
			Others
3.1	4.4		Corporate Debt
.1	2.7		6.99% IRFC - 04.06.
.4	3.1		5.78% HDFC - 25.11
5.7	11.7		8.56% REC - 29.11.2
). (11.7	-	8.55% HDFC - 27.03
2.5	10.8		6.25% Cholamanda 21.02.2024
	9.6		7.85% PFC - 03.04.2
3.3			
8.3 8.5	9.1		5.65% Bajaj Finance
3.5		-	5.65% Bajaj Finance 7.34% NHB - 07.08.2
3.5 1.5	9.4	-	
3.5		-	7.34% NHB - 07.08.2
3.5 1.5	9.4		7.34% NHB - 07.08. 7.05% Embassy Off 7.09% HDB Financia Others
8.5 1.5 5.6	9.4 9.7	-	7.34% NHB - 07.08. 7.05% Embassy Off 7.09% HDB Financia
3.5 1.5 5.6 5.4 7.7	9.4 9.7 10.2 9.0 necessarily		7.34% NHB - 07.08. 7.05% Embassy Off 7.09% HDB Financia Others MMI

Portfolio	
Holdings	% to Fund
Equity	18.93
ICICI Bank Ltd	1.70
Reliance Industries Ltd	1.39
Infosys Ltd	1.25
Axis Bank Ltd	0.76
State Bank of India	0.69
Maruti Suzuki India Ltd	0.67
SBI ETF Nifty Bank	0.62
Hindustan Unilever Ltd	0.60
Mahindra & Mahindra Ltd	0.60
I T C Ltd	0.58
ICICI Prudential Bank ETF Nifty Bank Index	0.56
HDFC Bank Ltd	0.53
Kotak Banking ETF - Dividend Payout Option	0.53
Larsen And Toubro Ltd	0.50
Tata Consultancy Services Ltd	0.49
UltraTech Cement Ltd	0.47
SBI Life Insurance Company Ltd	0.42
S R F Ltd	0.38
Bharti Airtel Ltd	0.33
Titan Industries Ltd	0.33
Others	5.56
G-Sec	38.11
7.38% GOI - 20.06.2027	5.53
6.54% GOI - 17.01.2032	4.79
6.79% GOI - 26.12.2029	3.75
7.54% GOI - 23.05.2036	3.39
7.26% GOI - 22.08.2032	2.34
8.54% REC - 15.11.2028	1.97
7.10% GOI - 18.04.2029	1.87
1.44% INFLATION INDEX GS 2023	1.49
6.99% UP SDL - 27.10.2031	1.12
6.45% REC - 07.01.2031	0.96
Others	10.89
Corporate Debt	26.55
6.99% IRFC - 04.06.2041	2.14
5.78% HDFC - 25.11.2025	1.90
8.56% REC - 29.11.2028	1.81
8.55% HDFC - 27.03.2029	1.72
6.25% Cholamandalam Invest and Fin co ltd - 21.02.2024	1.58
7.85% PFC - 03.04.2028	1.32
5.65% Bajaj Finance Ltd - 10.05.2024	1.01
7.34% NHB - 07.08.2025	0.94
7.05% Embassy Office Parks REIT - 18.10.2026	0.92
7.09% HDB Financial services Ltd - 17.04.2023	0.73
Others	12.47
	14.82
MMI	14.02



kotak life





**NIC 2008 - Industrial sector as defined under National Industrial Classification 2008.

indicative of futu

INDIVIDUAL FUND KOTAK DYNAMIC BALANCED FUND

(ULIF-009-27/06/03-DYBALFND-107)

🚡 Market Outlook 🔓 Fund Performance 🗳 Contents 🔓 Individual Funds 🗳 Group Funds 🚮 < 🔪 🖂

kotak life

Investment Objective

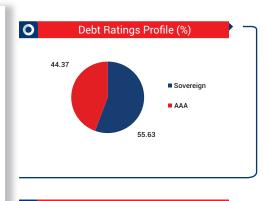
Aims for moderate growth by holding a diversified mix of equities and fixed interest instruments.

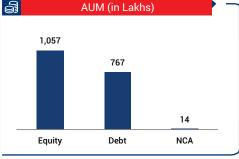
i 1	Date of Inception	
27 th June	2003	
	AUM (in Lakhs)	
1,838.16		
	NAV	
91.6267		
L	Fund Monogor	
Equity :	Fund Manager Hemant Kanawala	
Debt :	Manoj Bharadwaj	
B	Benchmark Details	
	50% (BSE 100);	
	% (Crisil Composite B	ond)
	Modified Duration	
Debt & M	loney hstruments : 1.5	54

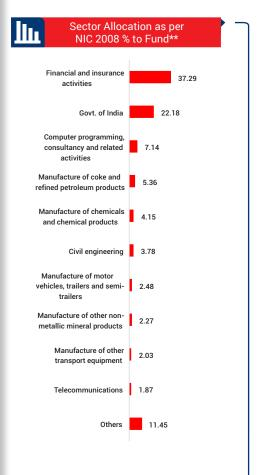
⊕	Asset Allocation	
	Approved (%)	Actual (%)
Equity	30 - 60	58
Gsec / Debt	20 - 70	32
MMI / Others	00 - 40	10

A Performance Meter			
	Dynamic Balanced Fund (%)	Benchmark (%)	
1 month	2.4	2.9	
3 months	5.4	5.9	
6 months	4.0	4.5	
1 year	2.8	4.2	
2 years	13.4	17.0	
3 years	10.5	13.7	
4 years	8.3	10.3	
5 years	8.1	10.3	
6 years	8.5	10.6	
7 years	9.2	10.8	
10 years	11.2	11.5	
Inception	12.2	11.7	
Past performance is not necessarily indicative of future performance			

Portfolio	
Holdings	% to Fund
Equity	57.52
ICICI Bank Ltd	5.24
Reliance Industries Ltd	4.61
Infosys Ltd	4.04
HDFC Bank Ltd	3.97
Larsen And Toubro Ltd	3.29
SBI ETF Nifty Bank	3.11
Tata Consultancy Services Ltd	2.36
Asian Paints Ltd	2.02
Hindustan Unilever Ltd	1.89
Bharti Airtel Ltd	1.87
I T C Ltd	1.80
Kotak Banking ETF - Dividend Payout Option	1.75
UltraTech Cement Ltd	1.44
Mahindra & Mahindra Ltd	1.27
Titan Industries Ltd	1.25
Housing Development Finance Corp. Ltd	1.24
Maruti Suzuki India Ltd	1.22
Bajaj Finance Ltd	1.11
Axis Bank Ltd	1.03
Brigade Enterprises Ltd	1.01
Others	12.00
G-Sec	23.20
6.18% GOI - 04.11.2024	18.87
8.15% GOI FCI Bonds - 16.10.22	1.36
1.44% INFLATION INDEX GS 2023	1.04
6.67% GOI - 17.12.2050	0.28
8.30% Fertilizer Co GOI - 07.12.23	0.11
6.97% GOI - 06.09.2026	0.10
8.72% TN SDL -19.09.2026	0.06
6.65% Fertilizer Co GOI - 29.01.23	0.05
8.44% RJ SDL - 27.06.2028	0.05
9.72% PN SDL - 28.08.2023	0.05
Others	1.23
Corporate Debt	8.99
7.20% HDFC - 13.04.2023	4.34
8.56% REC - 29.11.2028	1.16
7.85% PFC - 03.04.2028	1.12
9.39% LIC Housing Finance - 23.08.2024 - P - 26.08.15	0.56
8.57% REC - 21.12.2024	0.56
10.08% IOT Utkal Energy Services Limited - 20.03.2026	0.35
10.08% IOT Utkal Energy Services Limited - 20.03.2025	0.29
10.08% IOT Utkal Energy Services Limited - 20.03.2024	0.28
10.08% IOT Utkal Energy Services Limited - 20.03.2023	0.21
10.08% IOT Utkal Energy Services Limited - 20.03.2027	0.12
MMI	9.52
NCA	0.78







INDIVIDUAL FUND

(ULIF-015-15/04/04-DYBNDFND-107)

🖺 Market Outlook 🔓 Fund Performance 🔓 Contents 🔓 Individual Funds 🔓 Group Funds 🚮 🔇 🔪 🖂

Investment Objective

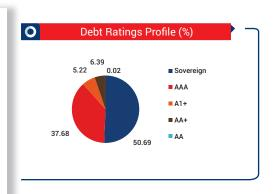
Aims to preserve capital and minimize downside risk, with investment in debt and government instruments.

**	Date of Incepti	on
15 th A	pril 2004	J
ě	AUM (in Lakh	s)
1,62,9	85.72	J
₹	NAV	ך א
42.03	21	J
ᄴ	Fund Manage	r T
Debt :	Manoj Bharad	lwaj
4	Benchmark Det	ails
Daht		
Dept	100% (Crisil Compo	osite Bond)
\odot	Modified Durat	ion
	& Money	2.02
Marke	et Instruments :	3.92

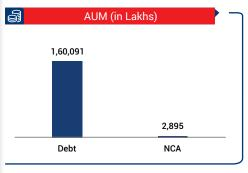
C	Asset Allocation	
	Approved (%)	Actual (%)
Gsec	00 - 75	56
Debt	25 - 100	30
MMI / Others	00 - 40	14

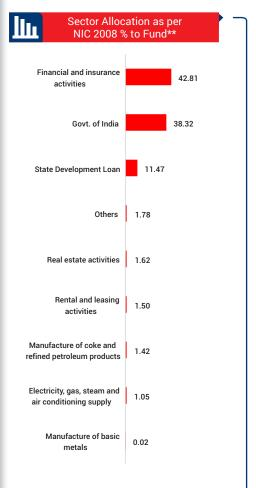
Performance Meter			
	Dynamic Bond Fund (%)	Benchmark (%)	
1 month	1.0	1.4	
3 months	2.2	2.7	
6 months	0.6	0.6	
1 year	1.1	2.2	
2 years	3.0	3.8	
3 years	5.4	6.1	
4 years	7.9	7.9	
5 years	6.2	6.5	
6 years	6.5	6.9	
7 years	7.3	7.6	
10 years	7.9	8.0	
Inception	8.1	6.7	
Past performance is not necessarily indicative of future performance			

Portfolio	
Holdings	% to Fund
G-Sec	55.61
6.54% GOI - 17.01.2032	9.05
7.38% GOI - 20.06.2027	8.26
7.54% GOI - 23.05.2036	5.52
7.26% GOI - 22.08.2032	4.57
6.24% MH SDL - 11.08.2026	3.06
6.79% GOI - 26.12.2029	2.06
8.54% REC - 15.11.2028	1.96
7.10% GOI - 18.04.2029	1.90
6.45% REC - 07.01.2031	1.65
7.08% MP SDL - 09.03.2029	1.31
Others	16.28
Corporate Debt	30.47
7.38% Cholamandalam Invest and Fin co Ltd - 31.07.2024	2.26
5.78% HDFC - 25.11.2025	1.79
8.55% HDFC - 27.03.2029	1.69
7.05% Embassy Office Parks REIT - 18.10.2026	1.62
7.34% NHB - 07.08.2025	1.61
8.56% REC - 29.11.2028	1.55
6.25% Cholamandalam Invest and Fin co ltd - 21.02.2024	1.44
5.65% Bajaj Finance Ltd - 10.05.2024	1.40
7.09% HDB Financial services Ltd - 17.04.2023	1.39
5.10% Sundaram Finance - 01.12.2023	1.37
Others	14.35
ММІ	12.14
NCA	1.78



kotak life





INDIVIDUAL FUND KOTAK DYNAMIC GILT FUND

(ULIF-006-27/06/03-DYGLTFND-107)

🖺 Market Outlook 🔓 Fund Performance 🔓 Contents 🔓 Individual Funds 🔓 Group Funds 🚮 🔇 🔪 🖂

kotak life

Investment Objective

Aims to preserve your capital and minimize your downside risk, with investment in debt and government instruments.

🛗 Date of Inception	ר י
27 th June 2003	
👌 🛛 AUM (in Lakhs)	ר '
20,480.25	
₹ NAV	ר '
38.5731	
😃 Fund Manager	ר '
Debt : Manoj Bharadwaj	
Benchmark Details	- '
Debt - 100% (IBEX)	

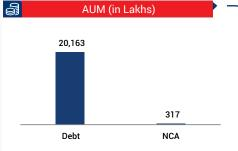
	Modified Durat	ion
Debt	: & Money	
Marl	ket Instruments :	4.24

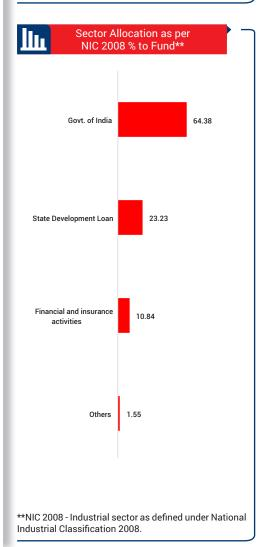
Asset Allocation		
	Approved (%)	Actual (%)
Gsec	80 - 100	88
MMI / Others	00 - 40	12

1	Performance Meter		
	Dynamic Gilt Fund (%)	Benchmark (%)	
1 month	1.1	1.2	
3 months	2.2	2.9	
6 months	0.8	0.6	
1 year	1.2	2.0	
2 years	2.8	3.7	
3 years	4.9	5.6	
4 years	7.7	8.1	
5 years	6.0	6.7	
6 years	6.4	7.0	
7 years	7.3	7.8	
10 years	7.9	8.3	
Inception	7.3	7.5	
	ormance is not of future perfo		

💼 Portfolio	
Holdings	% to Fund
G-Sec	87.61
7.10% GOI - 18.04.2029	11.60
7.38% GOI - 20.06.2027	9.54
6.54% GOI - 17.01.2032	7.12
7.26% GOI - 22.08.2032	5.42
7.17% GOI - 08.01.2028	4.33
6.24% MH SDL - 11.08.2026	4.02
7.54% GOI - 23.05.2036	3.97
6.84% GOI - 19.12.2022	3.92
7.08% MP SDL - 09.03.2029	3.74
GOI FRB - 22.09.2033	2.39
Others	31.56
MMI	10.84
NCA	1.55







INDIVIDUAL FUND KOTAK DYNAMIC FLOATING RATE FUND

(ULIF-020-07/12/04-DYFLTRFND-107)

🖺 Market Outlook 🔓 Fund Performance 🔓 Contents 🔓 Individual Funds 🔓 Group Funds 🚮 🔇 🔪 🖂



Investment Objective

Aims to preserve capital and minimize downside risk, with investment in debt and government instruments.

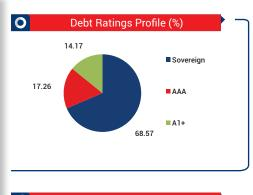
D	ate of Inception	
	nber 2004	
ě,	AUM (in Lakhs)	ר 🕇
2,119.55		
₹	NAV	ך 🛑
32.1468		
Ж	Fund Manager	ך 🛑
Debt :	Manoj Bharadwaj	
Be Be	enchmark Details	ר
Debt - 100	% (CRISIL Liquid)	
	lodified Duration	

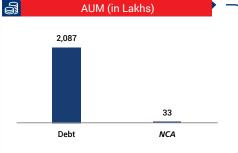
\bigcirc	Modified Dura	tion
Deb	t & Money	
Mar	ket Instruments :	0.55

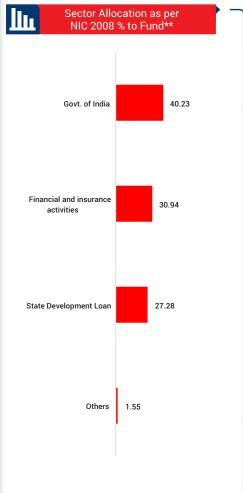
C	Asset Allocation	
	Approved (%)	Actual (%)
Gsec	00 - 75	30
Debt	25 - 100	42
MMI / Others	00 - 40	28

.	Performance	Meter
	Dynamic Floating Rate Fund (%)	Benchmark (%)
1 month	0.5	0.5
3 months	0.9	1.3
6 months	1.1	2.3
1 year	1.9	4.1
2 years	2.8	3.9
3 years	3.9	4.4
4 years	5.1	5.1
5 years	4.7	5.5
6 years	5.1	5.7
7 years	5.5	6.0
10 years	6.8	6.9
Inception	6.8	6.7
	ormance is not of future perfo	

Portfolio	
Holdings	% to Fund
G-Sec	30.47
9.37% MAH SDL - 04.12.2023	11.40
7.20% MH SDL -09.08.2027	3.27
8.84% PN SDL - 11.06.2024	2.50
8.51% PN SDL - 10.04.2023	2.15
8.92% RJ SDL - 21.11.2022	1.81
9.65% TN SDL - 12.03.2024	1.79
8.85% TN SDL - 17.10.2022	1.71
8.30% Fertilizer Co GOI - 07.12.23	1.58
6.13% GOI - 04.06.2028	0.94
8.68% GJ SDL - 06.02.2023	0.83
Others	2.49
Corporate Debt	41.77
GOI FRB - 07.11.2024	30.48
GOI FRB - 22.09.2033	6.56
HDB Financial services Ltd FBIL MIBOR 3M - 20.10.2022	4.72
MMI	26.21
NCA	1.55







INDIVIDUAL FUND KOTAK GUARANTEED GROWTH FUND

(ULIF-013-27/06/03-GRTGWTFND-107)

🚡 Market Outlook 🔓 Fund Performance 🔓 Contents 🔓 Individual Funds 🔓 Group Funds 🚮 < 🔉 🖂

Investment Objective

Aims for a high level of capital growth by holding a significant portion in large sized company equities.

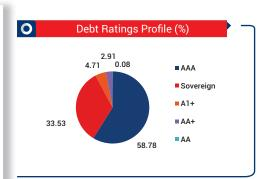
🛗 🛛 Date of	Inceptio	n
27 th June 2003		
AUM (i	n Lakhs)	
32,980.81		
7 N	AV	
	AV	
69.5529		
Eund N	lanager	
	Agarwal	
Debt : Manoj	Bharadw	aj
	ul. Data	
Benchm		lis
Equity - 40% (BSE Debt - 60% (Crisil		e Bond)
Modified	l Duratio	n
Debt & Money		
		on 2.74
Debt & Money Market Instrumer	ts :	2.74
Debt & Money Market Instrumer	ts : Ilocatio	2.74

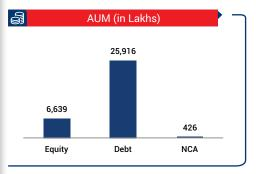
\cup		
	Approved (%)	Actual (%)
Equity	00 - 80	20
Gsec / Debt	20 - 60	56
MMI / Others	00 - 40	24

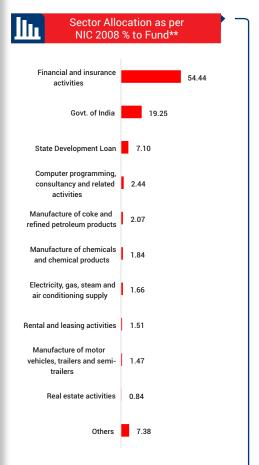
Performance Meter		
Guaranteed Growth Fund (%)	Benchmark (%)	
1.4	2.4	
3.2	4.8	
1.6	3.3	
2.4	3.6	
6.2	12.6	
0.7	11.3	
1.0	9.7	
2.2	9.1	
3.6	9.5	
4.9	9.8	
7.4	10.4	
10.6	11.0	
	Growth Fund (%) 1.4 3.2 1.6 2.4 6.2 0.7 1.0 2.2 3.6 4.9 7.4	

Past performance is not necessari indicative of future performance

Portfolio	
Holdings	% to Fund
Equity	20.13
ICICI Bank Ltd	1.73
Reliance Industries Ltd	1.46
Infosys Ltd	1.37
Axis Bank Ltd	0.87
State Bank of India	0.74
Maruti Suzuki India Ltd	0.73
Hindustan Unilever Ltd	0.65
SBI ETF Nifty Bank	0.63
ICICI Prudential Bank ETF Nifty Bank Index	0.60
Larsen And Toubro Ltd	0.58
Kotak Banking ETF - Dividend Payout Option	0.55
Tata Consultancy Services Ltd	0.55
UltraTech Cement Ltd	0.54
Mahindra & Mahindra Ltd	0.52
HDFC Bank Ltd	0.51
SBI Life Insurance Company Ltd	0.50
Bharti Airtel Ltd	0.39
S R F Ltd	0.38
I T C Ltd	0.37
P I Industries Ltd	0.35
Others	6.12
G-Sec	32.88
1.44% INFLATION INDEX GS 2023	4.17
7.38% GOI - 20.06.2027	2.64
6.54% GOI - 17.01.2032	2.04
7.54% GOI - 23.05.2036	1.89
6.85% NABARD - 21.03.2031	1.79
7.26% GOI - 22.08.2032	1.72
8.54% REC - 15.11.2028	1.62
7.10% GOI - 18.04.2029	1.56
7.88% GOI - 19.03.2030	1.52
6.24% MH SDL - 11.08.2026	1.34
Others	12.59
Corporate Debt	22.90
8.56% REC - 29.11.2028	1.78
8.55% HDFC - 27.03.2029	1.67
7.38% Cholamandalam Invest and Fin co Ltd - 31.07.2024	1.21
7.85% PFC - 03.04.2028	1.15
5.65% Bajaj Finance Ltd - 10.05.2024	0.88
7.05% Embassy Office Parks REIT - 18.10.2026	0.84
7.25% HDFC - 17.06.2030	0.76
5.78% HDFC - 25.11.2025	0.73
7.34% NHB - 07.08.2025	0.73
7.50% Sundaram Finance - 07.11.2022	0.73
Others	12.42
MMI	22.80
	00







INDIVIDUAL FUND KOTAK GUARANTEED BALANCED FUND

(ULIF-010-27/06/03-GRTBALFND-107)

🚡 Market Outlook 🔓 Fund Performance 🔓 Contents 🔓 Individual Funds 🔓 Group Funds 🚮 🔇 🔪 🖂

kotak life

Investment Objective

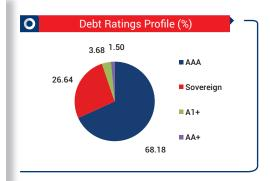
Aims for moderate growth by holding a diversified mix of equities and fixed interest instruments.

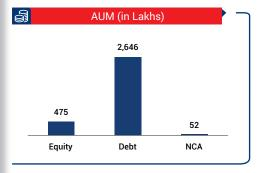
	Date of Incept	ion
27 th June	2003	
5	AUM (in Lakh	
		5)
3,172.61		
₹	NAV	
62.8792		
Ł	Fund Manage	er
Equity : Debt :	Rohit Agarwa Manoj Bharao	
E E	enchmark De	tails
	0% (BSE 100); % (Crisil Compo	site Bond)
	Modified Durat	tion
	viounieu Dura	


Ð	Asset Allocation	
	Approved (%)	Actual (%)
Equity	00 - 60	15
Gsec / Debt	20 - 70	66
MMI / Others	00 - 40	19

Performance Meter		
	Guaranteed Balanced Fund (%)	Benchmark (%)
1 month	1.2	2.1
3 months	2.9	4.3
6 months	1.2	2.6
1 year	2.4	3.3
2 years	5.8	10.4
3 years	1.9	10.1
4 years	2.6	9.3
5 years	3.2	8.5
6 years	4.4	8.9
7 years	5.6	9.3
10 years	7.6	9.9
Inception	10.1	10.0
Past performance is not necessarily indicative of future performance		

📄 Portfolio	
Holdings	% to Fund
Equity	14.96
ICICI Bank Ltd	1.31
Reliance Industries Ltd	1.09
Infosys Ltd	0.99
Axis Bank Ltd	0.60
Maruti Suzuki India Ltd	0.53
SBI ETF Nifty Bank	0.49
Hindustan Unilever Ltd	0.47
State Bank of India	0.46
ICICI Prudential Bank ETF Nifty Bank Index	0.42
Mahindra & Mahindra Ltd	0.42
HDFC Bank Ltd	0.42
Larsen And Toubro Ltd	0.42
I T C Ltd	0.41
Kotak Banking ETF - Dividend Payout Option	0.41
	0.41
Tata Consultancy Services Ltd UltraTech Cement Ltd	
	0.38
Bajaj Finance Ltd	0.36
SBI Life Insurance Company Ltd	0.34
S R F Ltd	0.30
Bharti Airtel Ltd	0.27
Others	4.49
G-Sec	33.49
8.54% REC - 15.11.2028	3.36
7.38% GOI - 20.06.2027	2.56
7.54% GOI - 23.05.2036	2.27
1.44% INFLATION INDEX GS 2023	1.93
6.54% GOI - 17.01.2032	1.91
8.24% NABARD - 22.03.2029	1.67
7.26% GOI - 22.08.2032	1.61
7.43% NABARD - 31.01.2030	1.60
6.45% REC - 07.01.2031	1.49
6.67% GOI - 17.12.2050	1.00
Others	14.08
Corporate Debt	32.35
7.25% HDFC - 17.06.2030	2.74
8.56% REC - 29.11.2028	2.36
8.55% HDFC - 27.03.2029	2.33
7.85% PFC - 03.04.2028	1.94
7.09% HDB Financial services Ltd - 17.04.2023	1.58
10.08% IOT Utkal Energy Services Limited - 20.03.2024	1.56
10.08% IOT Utkal Energy Services Limited - 20.03.2026	1.43
10.08% IOT Utkal Energy Services Limited - 20.03.2025	1.27
10.08% IOT Utkal Energy Services Limited - 20.03.2023	1.27
7.38% Cholamandalam Invest and Fin co Ltd - 31.07.2024	1.25
Others	14.63
MMI	17.56
NCA	1.63







INDIVIDUAL FUND PENSION CLASSIC OPPORTUNITIES FUND

(ULIF-042-07/01/10-PNCLAOPFND-107)

🖞 Market Outlook 🔓 Fund Performance 🦉 Contents 🔓 Individual Funds 🔮 Group Funds 🚮 🔇 🔪 🖂

kotak life

Investment Objective

Aims to maximize opportunity for long term capital growth by holding significant portions in a diversified and flexible mix of large/medium sized stocks.

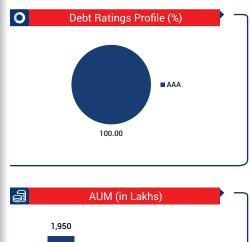
	Date of Inception	ר 🕨
07 th Janu	ary 2010	J
Č	AUM (in Lakhs)	ר 📘
2,071.68		J
₹	NAV	ך 📘
43.6902		J
Ж	Fund Manager	ר 📘
Equity : Debt :	Hemant Kanawala Manoj Bharadwaj	
		_
₫ ₽ B	enchmark Details	
Equity - 1	00% (BSE 200)	
	Modified Duration	ר 📘
Debt & M	onev	

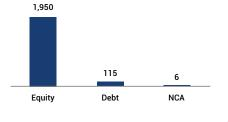
Debt & Money Market Instruments : 0.01

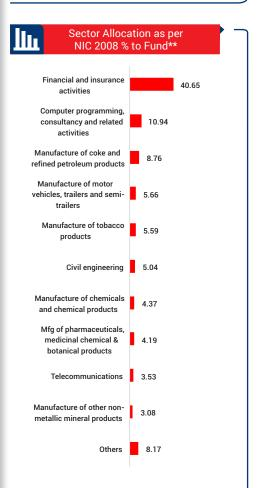
C	Asset Allocation	
	Approved (%)	Actual (%)
Equity	75 - 100	94
Gsec / Debt	00 - 25	0
MMI / Others	00 - 25	6

Performance Meter		
	Pension Classic Opportunities Fund (%)	Benchmark (%)
1 month	3.8	4.5
3 months	8.2	8.7
6 months	8.7	7.6
1 year	6.3	5.6
2 years	21.0	27.4
3 years	15.5	19.2
4 years	9.7	11.5
5 years	9.9	12.5
6 years	10.9	12.9
7 years	11.3	12.7
10 years	14.4	13.9
Inception	12.4	10.5
Past performance is not necessarily indicative of future performance		

Portfolio		
Holdings	% to Fund	
Equity	94.13	
ICICI Bank Ltd	8.41	
Reliance Industries Ltd	8.33	
Infosys Ltd	5.97	
I T C Ltd	5.59	
SBI ETF Nifty Bank	5.57	
HDFC Bank Ltd	5.53	
Larsen And Toubro Ltd	5.04	
Tata Consultancy Services Ltd	4.97	
Hindustan Unilever Ltd	4.37	
Housing Development Finance Corp. Ltd	3.86	
Bharti Airtel Ltd	3.53	
ICICI Prudential Bank ETF Nifty Bank Index	3.34	
Maruti Suzuki India Ltd	2.88	
Mahindra & Mahindra Ltd	2.79	
Bajaj Finance Ltd	2.78	
Kotak Banking ETF - Dividend Payout Option	2.77	
Titan Industries Ltd	2.14	
Axis Bank Ltd	1.93	
UltraTech Cement Ltd	1.92	
National Thermal Power Corporation Ltd	1.66	
Others	10.75	
Corporate Debt	0.01	
5.50% Britannia Industries Ltd - 03.06.2024	0.01	
MMI	5.55	
NCA	0.30	







INDIVIDUAL FUND KOTAK PENSION OPPORTUNITIES FUND

(ULIF-032-17/07/09-PNOPPFND-107)

📱 Market Outlook 🗳 Fund Performance 📲 Contents 🗳 Individual Funds 🗳 Group Funds 🚮 🔇 🔪 🖂

kotak life

Investment Objective

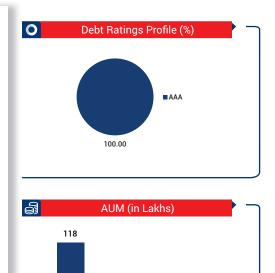
Aims to maximize opportunity for long term capital growth by holding significant portions in a diversified and flexible mix of large/medium sized stocks

E C	ate of Incep	tion 🚬 🗖
17 th July 2	2009	
R	AUM (in Lak	hs) 📃 🗖
136.71		
₹	NAV	-
	NAV	
41.7427		
	Fund Manag	-
	Fund Manag	
Equity : Debt :	Hemant Kan	awala
Equity :		awala
Equity : Debt :	Hemant Kan	awala Idwaj
Equity : Debt :	Hemant Kan Manoj Bhara	awala Idwaj
Equity : Debt :	Hemant Kan Manoj Bhara enchmark De	awala Idwaj
Equity : Debt : Equity - 10	Hemant Kan Manoj Bhara enchmark De	awala Idwaj


C	Asset Allocation	
	Approved (%)	Actual (%)
Equity	75 - 100	86
Gsec / Debt	00 - 25	0
MMI / Others	00 - 25	14

Performance Meter		
	Pension Opportunities Fund (%)	Benchmark (%)
1 month	3.4	4.5
3 months	7.2	8.7
6 months	5.4	7.6
1 year	3.5	5.6
2 years	20.2	27.4
3 years	15.2	19.2
4 years	9.4	11.5
5 years	9.4	12.5
6 years	10.3	12.9
7 years	10.8	12.7
10 years	13.6	13.9
Inception	11.5	11.6
Past performance is not necessarily indicative of future performance		

Portfolio		
Holdings	% to Fund	
Equity	86.31	
Reliance Industries Ltd	7.74	
ICICI Bank Ltd	7.02	
Infosys Ltd	5.36	
SBI ETF Nifty Bank	5.21	
HDFC Bank Ltd	4.83	
Larsen And Toubro Ltd	4.30	
Hindustan Unilever Ltd	3.85	
Housing Development Finance Corp. Ltd	3.85	
Bharti Airtel Ltd	3.24	
Tata Consultancy Services Ltd	3.22	
Mahindra & Mahindra Ltd	3.16	
Maruti Suzuki India Ltd	2.92	
Asian Paints Ltd	2.70	
Bajaj Finance Ltd	2.24	
State Bank of India	2.09	
Axis Bank Ltd	2.06	
ICICI Prudential Bank ETF Nifty Bank Index	2.05	
Titan Industries Ltd	1.98	
UltraTech Cement Ltd	1.91	
National Thermal Power Corporation Ltd	1.68	
Others	14.88	
Corporate Debt	0.01	
5.50% Britannia Industries Ltd - 03.06.2024	0.01	
MMI	10.97	
NCA	2.71	







INDIVIDUAL FUND PENSION FRONTLINE EQUITY FUND

(ULIF-044-11/01/10-PNFRLEQFND-107)

📱 Market Outlook 🔓 Fund Performance 🔓 Contents 🔓 Individual Funds 🔓 Group Funds 🚮 🔇 🔪 🖂

Investment Objective

Aims for a high level of capital growth by holding a significant portion in large sized company equities.

	Date of Inception	ר 🛑
11 th Janu	ary 2010	
X	ALINA (in Loldon)	
₹	AUM (in Lakhs)	
651.34		J
₹	NAV	ר 🛑
42.8701		
111	Fund Manager	
	J	
Equity : Debt :	Hemant Kanawala	
Debt :	Manoj Bharadwaj	
B	enchmark Details	ר '
Equity - 1	00% (BSE 100)	
	00% (BGE 100)	
	Modified Duration	ר 🚺

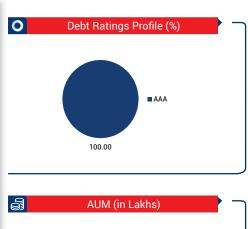
Debt & Money Market Instruments :

0.01

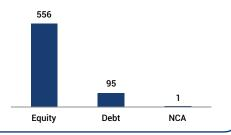
C	Asset Allocation	
	Approved (%)	Actual (%)
Equity	60 - 100	85
Gsec / Debt	00 - 40	0
MMI / Others	00 - 40	15


Performance Meter		
	Pension Frontline Equity Fund (%)	Benchmark (%)
1 month	3.4	3.9
3 months	7.7	7.9
6 months	6.6	6.9
1 year	5.4	4.9
2 years	22.8	26.0
3 years	17.1	17.8
4 years	10.7	11.0
5 years	11.2	12.1
6 years	11.5	12.4
7 years	12.0	12.2
10 years	14.5	13.2
Inception	12.2	10.0
Past performance is not necessarily indicative of future performance		

Portfolio	
Holdings	% to Fund
Equity	85.32
Reliance Industries Ltd	7.54
ICICI Bank Ltd	6.82
Infosys Ltd	5.28
Larsen And Toubro Ltd	4.74
SBI ETF Nifty Bank	4.36
HDFC Bank Ltd	4.21
Axis Bank Ltd	3.38
I T C Ltd	3.26
Hindustan Unilever Ltd	3.19
Tata Consultancy Services Ltd	3.17
Titan Industries Ltd	3.14
Bajaj Finance Ltd	2.74
Bharti Airtel Ltd	2.61
Asian Paints Ltd	2.54
Mahindra & Mahindra Ltd	2.44
Eicher Motors Ltd	2.32
ICICI Prudential Bank ETF Nifty Bank Index	2.07
Kotak Banking ETF - Dividend Payout Option	2.04
Cipla Ltd	1.96
Hindalco Industries Ltd	1.79
Others	15.72
Corporate Debt	0.01
5.50% Britannia Industries Ltd - 03.06.2024	0.01
ММІ	14.58
NCA	0.09



kotak life





INDIVIDUAL FUND PENSION GUARANTEE FUND

(ULIF-038-21/12/09-PNGRTFND-107)

🖺 Market Outlook 🔓 Fund Performance 🔓 Contents 🔓 Individual Funds 🔓 Group Funds 🚮 🔇 🔪 🖂

Investment Objective

Aims to provide stable, long-term inflation beating growth over medium to long-term and defend capital against short-term capital shocks

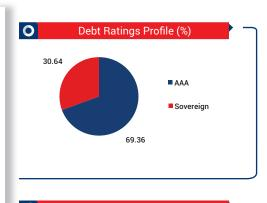
	Date of Ince	ption
21 st Dec	cember 2009	
Č	AUM (in La	khs)
2,036.7	4	
-		_
<u>र</u>	NAV	
24.9603	3	
ж	Fund Mana	iger
Equity : Debt :	Hemant Ka Manoj Bha	
শ্রু	Benchmark [Details 🔷 🗖
	37.5% (Nifty); 2.5% (Crisil Coi	mposite Bond)
	Modified Du	ration 🔷 🗖
Debt & I Market	Money Instruments :	1.39
Ġ	Asset Alloc	ation
	Approved (%)	Actual (%)

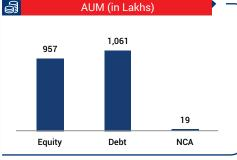
\bigcirc		
	Approved (%)	Actual (%)
Equity	00 - 75	47
Gsec / Debt	00 - 100	28
MMI / Others	00 - 100	25


Performance Meter		
	Pension Guarantee Fund (%)	Benchmark (%)
1 month	1.9	2.2
3 months	3.8	4.4
6 months	2.6	2.7
1 year	1.9	3.1
2 years	13.2	11.7
3 years	9.6	10.8
4 years	7.5	9.6
5 years	7.7	9.1
6 years	7.9	9.4
7 years	8.3	9.7
10 years	8.5	10.2
Inception	7.5	9.2

Past performance is not necessaril indicative of future performance

💼 Portfolio	
Holdings	% to Fund
Equity	46.99
Reliance Industries Ltd	4.22
HDFC Bank Ltd	3.42
Infosys Ltd	3.28
ICICI Bank Ltd	3.24
Housing Development Finance Corp. Ltd	2.33
Tata Consultancy Services Ltd	2.00
I T C Ltd	1.97
Hindustan Unilever Ltd	1.73
Larsen And Toubro Ltd	1.73
Bharti Airtel Ltd	1.42
Asian Paints Ltd	1.11
State Bank of India	1.07
Axis Bank Ltd	1.04
Maruti Suzuki India Ltd	1.02
Bajaj Finance Ltd	1.02
Mahindra & Mahindra Ltd	1.01
Sun Pharmaceuticals Ltd	0.84
Titan Industries Ltd	0.72
Power Grid Corporation of India Ltd	0.68
National Thermal Power Corporation Ltd	0.68
Others	12.44
G-Sec	12.44
1.44% INFLATION INDEX GS 2023	6.39
7.54% GOI - 23.05.2036	1.00
9.72% PN SDL - 28.08.2023	0.64
8.90% KA SDL - 19.12.2022	0.54
8.09% REC - 21.03.2028	0.54
8.06% REC - 27.03.2028	
	0.51
7.10% PFC - 11.01.2027	0.49
8.30% Fertilizer Co GOI - 07.12.23	0.48
8.13% GOI - 22.06.2045	0.42
6.67% GOI - 17.12.2050	0.31
Others	6.20
Corporate Debt	10.07
8.57% REC - 21.12.2024	1.01
8.83% EXIM- 09.01.2023	0.99
7.83% LIC Housing Finance - 25.09.2026 P 26.11.2020	0.98
8.95% PFC - 10.10.2028	0.53
8.63% REC - 25.08.2028	0.52
9.34% REC - 25.08.2024	0.51
8.13% PGC - 25.04.2029	0.51
7.95% REC - 12.03.2027	0.50
8.50% LIC Housing Finance - 29.08.2025	0.50
8.52% LIC Housing Finance - 03.03.2025	0.50
Others	3.50
ММІ	24.55
NCA	0.93







**NIC 2008 - Industrial sector as defined under National Industrial Classification 2008.

kotak life

INDIVIDUAL FUND KOTAK PENSION GROWTH FUND

(ULIF-030-07/01/09-PNGWTFND-107)

🚡 Market Outlook 🔓 Fund Performance 🔓 Contents 🔓 Individual Funds 🔓 Group Funds 🚮 🔇 🔪 🖂

Investment Objective

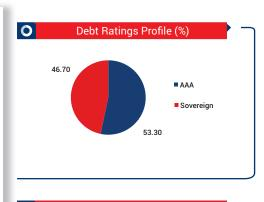
Aims for a high level of capital growth by holding a significant portion in large sized company equities.

Date of Inception 07 th January 2009 ▲ AUM (in Lakhs) 227.47 ₹ NAV 28.5877 ₩ Fund Manager
227.47 ₹ NAV 28.5877
₹ NAV 28.5877
28.5877
Eund Manager
- i ana manager
Equity : Hemant Kanawala Debt : Manoj Bharadwaj
🖸 Benchmark Details
Equity - 40% (BSE 100); Debt - 60% (Crisil Composite Bond)
Modified Duration
Debt & Money Market Instruments : 1.74
Asset Allocation

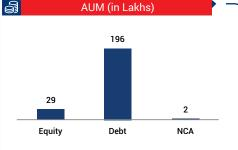
G	Asset Anocation	
	Approved (%)	Actual (%)
Equity	00 - 80	13
Gsec / Debt	20 - 60	55
MMI / Others	00 - 40	32

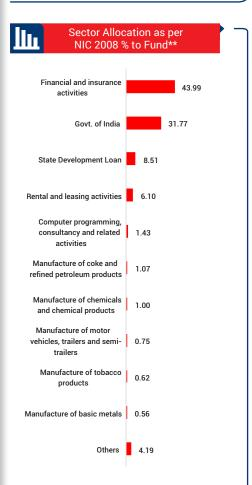
Performance Meter		
	Pension Growth Fund (%)	Benchmark (%)
1 month	1.1	2.4
3 months	2.6	4.8
6 months	1.7	3.3
1 year	2.7	3.6
2 years	4.8	12.6
3 years	-0.3	11.3
4 years	0.3	9.7
5 years	1.6	9.1
6 years	3.0	9.5
7 years	4.4	9.8
10 years	7.0	10.4
Inception	8.0	10.7
Past performance is not necessarily indicative of future performance		

(Portfolio Holdings	% to Fund
Equity	12.65
Reliance Industries Ltd	0.97
Infosys Ltd	0.72
IT C Ltd	0.62
SBI ETF Nifty Bank	0.62
Housing Development Finance Corp. Ltd	0.61
ICICI Bank Ltd	0.55
HDFC Bank Ltd	0.52
Larsen And Toubro Ltd	0.51
Hindustan Unilever Ltd	0.48
ICICI Prudential Bank ETF Nifty Bank Index	0.43
•	0.44
Tata Consultancy Services Ltd Bharti Airtel Ltd	0.42
Mahindra & Mahindra Ltd	0.38
	0.33
Kotak Banking ETF - Dividend Payout Option	
Asian Paints Ltd State Bank of India	0.30
Maruti Suzuki India Ltd	0.28
Sun Pharmaceuticals Ltd	0.26
Axis Bank Ltd	0.26
Bajaj Finance Ltd	0.22
Others G-Sec	3.55 40.28
6.79% GOI - 15.05.2027	17.42
1.44% INFLATION INDEX GS 2023	9.81
8.30% Fertilizer Co GOI - 07.12.23	0.86
9.72% PN SDL - 28.08.2023	0.63
9.39% GJ SDL - 20.11.2023	0.56
8.13% GOI - 22.06.2045	0.30
8.13% GUI - 22.06.2045 8.72% TN SDL -19.09.2026	0.49
6.65% Fertilizer Co GOI - 29.01.23	0.45
9.69% PN SDL - 12.02.2024	0.41
8.44% RJ SDL - 27.06.2028	0.36
Others Corporate Debt	8.88 15.20
•	13.20
9.39% LIC Housing Finance - 23.08.2024 - P - 26.08.15	4.56
8.57% REC - 21.12.2024	4.54
10.08% IOT Utkal Energy Services Limited - 20.03.2025	4.19
10.08% IOT Utkal Energy Services Limited - 20.03.2027	1.91
MMI	30.77
NCA	1.09



kotak life





INDIVIDUAL FUND KOTAK PENSION FLOOR FUND

(ULIF-031-13/07/09-PNFLRFND-107)

🚡 Market Outlook 🔓 Fund Performance 🔓 Contents 🔓 Individual Funds 🔓 Group Funds 🚮 🔇 🔪 🖂

Investment Objective

Aims to provide stable, long-term inflation beating growth over medium to long-term and defend capital against short-term capital shocks.

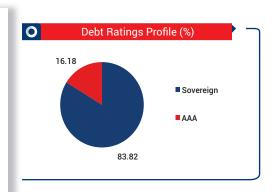
	Date of Inception	on
13 th July	2009	
ž	AUM (in Lakhs	
228.67		
Ŧ	NAV	
21.1422	INAV	
<u>.</u>	Fund Manager	
Equity : Debt :	Hemant Kanav Manoj Bharadv	raia
B	enchmark Deta	alls
	7.5% (Nifty); .5% (Crisil Compo	osite Bond)
1) _(f	Modified Durati	on
Debt & M		
	istruments :	2.19

œ	Asset Allocation		
	Approved (%)	Actual (%)	
Equity	00 - 75	15	
Gsec / Debt	00 - 100	78	
MMI / Others	00 - 40	7	

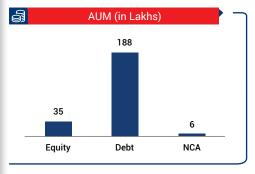
A F	Performance Meter	
	Pension Floor Fund (%)	Benchmark (%)
1 month	1.8	2.2
3 months	4.1	4.4
6 months	2.9	2.7
1 year	5.2	3.1
2 years	7.1	11.7
3 years	3.1	10.8
4 years	3.6	9.6
5 years	3.8	9.1
6 years	4.7	9.4
7 years	5.8	9.7
10 years	6.6	10.2
Inception	5.9	9.6

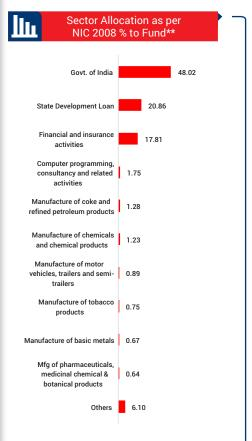
Past performance is not necessarily indicative of future performance

Portfolio		
Holdings	% to Fund	
Equity	15.12	
Reliance Industries Ltd	1.17	
Infosys Ltd	0.91	
I T C Ltd	0.75	
SBI ETF Nifty Bank	0.74	
ICICI Bank Ltd	0.71	
Housing Development Finance Corp. Ltd	0.66	
Larsen And Toubro Ltd	0.63	
HDFC Bank Ltd	0.63	
Hindustan Unilever Ltd	0.58	
Tata Consultancy Services Ltd	0.56	
ICICI Prudential Bank ETF Nifty Bank Index	0.53	
Bharti Airtel Ltd	0.46	
Mahindra & Mahindra Ltd	0.37	
Asian Paints Ltd	0.37	
State Bank of India	0.35	
Sun Pharmaceuticals Ltd	0.32	
Axis Bank Ltd	0.32	
Maruti Suzuki India Ltd	0.32	
Bajaj Finance Ltd	0.29	
Titan Industries Ltd	0.25	
Others	4.20	
G-Sec	68.88	
1.44% INFLATION INDEX GS 2023	36.82	
8.13% GOI - 22.06.2045	1.30	
8.72% TN SDL -19.09.2026	1.17	
9.50% MAH SDL - 18.12.2023	1.11	
6.65% Fertilizer Co GOI - 29.01.23	1.07	
7.40% GOI 2035 - 09.09.35	0.97	
8.44% RJ SDL - 27.06.2028	0.96	
9.29% PN SDL - 09.10.2023	0.91	
8.17% GOI - 01.12.2044	0.88	
8.32% KA SDL - 06.02.2029	0.84	
Others	22.85	
Corporate Debt	8.92	
7.49% IRFC - 30.05.2027	4.43	
7.83% LIC Housing Finance - 25.09.2026 P 26.11.2020	4.36	
8.49% NTPC - 25.03.2025	0.13	
MMI	4.37	
NCA	2.70	



kotak life





INDIVIDUAL FUND PENSION FLOOR FUND II

(ULIF-043-08/01/10-PNFLRKFND2-107)

🖫 Market Outlook 🔓 Fund Performance 📲 Contents 🔓 Individual Funds 🗳 Group Funds 🚮 🔇 🔪 🖂

Investment Objective

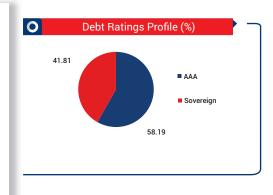
Aims to provide stable, long-term inflation beating growth over medium to long-term and defend capital against short-term capital shocks.

🔛 Date of Inception	•
08th January 2010	
🛃 🛛 AUM (in Lakhs)	•
833.47	
₹ NAV	•
21.0606	
🖳 Fund Manager	•
Equity : Hemant Kanawala Debt : Manoj Bharadwaj	
Denchmark Details	•
Equity - 37.5% (Nifty); Debt - 62.5% (Crisil Composite Bond	d)
Modified Duration	•
Debt & Money Market Instruments : 1.71	
Asset Allocation	•

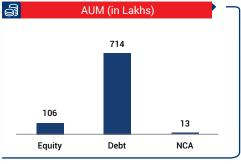
G	ASSEL AIIOCALION	
	Approved (%)	Actual (%)
Equity	00 - 75	13
Gsec / Debt	00 - 100	61
MMI / Others	00 - 40	26

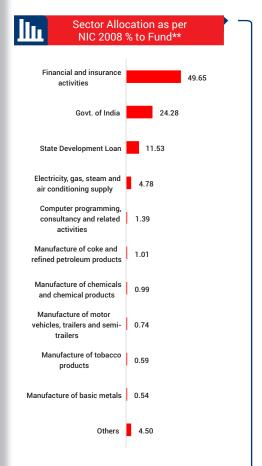
1	Performance Meter	
	Pension Floor Fund II (%)	Benchmark (%)
1 month	1.3	2.2
3 months	3.2	4.4
6 months	2.2	2.7
1 year	3.9	3.1
2 years	6.4	11.7
3 years	2.6	10.8
4 years	3.4	9.6
5 years	3.7	9.1
6 years	4.7	9.4
7 years	5.8	9.7
10 years	6.7	10.2
Inception	6.1	9.0
Past performance is not necessarily indicative of future performance		

Portfolio	
Holdings	% to Fund
Equity	12.76
Reliance Industries Ltd	0.92
ICICI Bank Ltd	0.74
Infosys Ltd	0.72
I T C Ltd	0.59
Housing Development Finance Corp. Ltd	0.59
SBI ETF Nifty Bank	0.58
Larsen And Toubro Ltd	0.49
Hindustan Unilever Ltd	0.47
Tata Consultancy Services Ltd	0.45
HDFC Bank Ltd	0.44
ICICI Prudential Bank ETF Nifty Bank Index	0.42
Bharti Airtel Ltd	0.36
Kotak Banking ETF - Dividend Payout Option	0.33
Asian Paints Ltd	0.31
Mahindra & Mahindra Ltd	0.30
Maruti Suzuki India Ltd	0.28
State Bank of India	0.20
Bajaj Finance Ltd	0.26
Sun Pharmaceuticals Ltd	0.25
Axis Bank Ltd	0.25
Others	3.73
G-Sec	3.73 39.51
1.44% INFLATION INDEX GS 2023	17.22
7.54% GOI - 23.05.2036	2.44
9.72% PN SDL - 28.08.2023	1.50
8.09% REC - 21.03.2028	1.50
8.09% REC - 21.03.2028 8.06% REC - 27.03.2028	1.25
7.10% PFC - 11.01.2027	1.20
8.30% Fertilizer Co GOI - 07.12.23	1.00
8.58% GJ SDL - 23.01.2023	0.58
8.72% TN SDL -19.09.2026	0.50
6.65% Fertilizer Co GOI - 29.01.23	0.46
Others	12.12
Corporate Debt	21.57
7.85% PFC - 03.04.2028	3.69
8.57% REC - 21.12.2024	2.48
8.83% EXIM- 09.01.2023	2.42
9.30% PGC - 28.06.2024	1.56
9.25% PGC - 26.12.2023	1.54
9.34% REC - 25.08.2024	1.25
8.13% PGC - 25.04.2029	1.24
8.50% LIC Housing Finance - 29.08.2025	1.23
8.40% HDFC - 23.01.2025	1.22
8.47% LIC Housing Finance - 15.06.2026 P 15.07.19	1.22
Others	3.70
MMI	24.59



kotak life





INDIVIDUAL FUND KOTAK PENSION BALANCED FUND

(ULIF-011-27/06/03-PNBALFND-107)

🚡 Market Outlook 🔓 Fund Performance 🔓 Contents 🔓 Individual Funds 🔓 Group Funds 🚮 < 🔉 🖂

Investment Objective

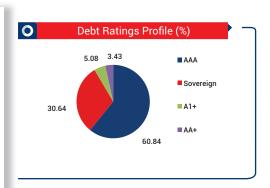
Aims for moderate growth by holding a diversified mix of equities and fixed interest instruments.

*	Date of Incepti	ion 🔹
27 th June	e 2003	
₹	AUM (in Lakh	s)
4,093.70		
-		
र	NAV	
62.2544		
The second	Fund Manage	er 🕨 -
Equity :	Hemant Kana	
Debt :	Manoj Bharac	lwaj
6]6	Benchmark Det	tails
_	30% (BSE 100);	
	1% (Crisil Compos	site Bond)
		site Bond)
Debt - 70	Modified Durat	,
Debt - 70	Modified Durat	,

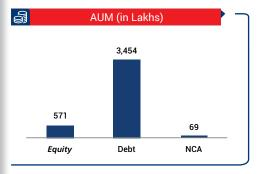
Ð	Asset Allocation	
	Approved (%)	Actual (%)
Equity	00 - 60	14
Gsec / Debt	20 - 70	65
MMI / Others	00 - 40	21

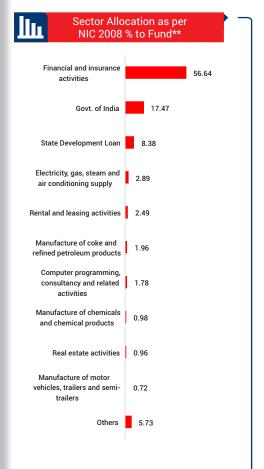
Performance Meter		
	Pension Balanced Fund (%)	Benchmark (%)
1 month	1.2	2.1
3 months	2.7	4.3
6 months	1.3	2.6
1 year	2.0	3.3
2 years	4.7	10.4
3 years	1.2	10.1
4 years	1.9	9.3
5 years	2.7	8.5
6 years	3.9	8.9
7 years	5.2	9.3
10 years	7.3	9.9
Inception	10.0	10.0
	ormance is not of future perfo	

Portfolio	
Holdings	% to Fund
Equity	13.94
Reliance Industries Ltd	1.14
nfosys Ltd	0.89
CICI Bank Ltd	0.84
SBI ETF Nifty Bank	0.66
Housing Development Finance Corp. Ltd	0.62
IDFC Bank Ltd	0.61
CICI Prudential Bank ETF Nifty Bank Index	0.59
T C Ltd	0.57
ata Consultancy Services Ltd	0.54
arsen And Toubro Ltd	0.52
lindustan Unilever Ltd	0.47
otak Banking ETF - Dividend Payout Option	0.44
harti Airtel Ltd	0.38
sian Paints Ltd	0.30
1ahindra & Mahindra Ltd	0.29
laruti Suzuki India Ltd	0.28
ajaj Finance Ltd	0.25
xis Bank Ltd	0.24
un Pharmaceuticals Ltd	0.24
tate Bank of India	0.24
thers	3.85
-Sec	33.32
.38% GOI - 20.06.2027	3.59
.54% REC - 15.11.2028	2.34
54% GOI - 23.05.2036	2.30
.54% GOI - 17.01.2032	2.17
.10% GOI - 18.04.2029	2.10
.24% MH SDL - 11.08.2026	1.52
.26% GOI - 22.08.2032	1.44
.45% REC - 07.01.2031	1.16
.10% PFC -11.01.2027	0.98
.05% AP SDL 01.09.2035	0.94
Others	14.79
Corporate Debt	31.50
.56% REC - 29.11.2028	1.83
.55% HDFC - 27.03.2029	1.81
.25% HDFC - 17.06.2030	1.65
.38% Cholamandalam Invest and Fin co Ltd - 1.07.2024	1.21
.39% LIC Housing Finance - 23.08.2024 - P - 6.08.15	1.01
.85% PFC - 03.04.2028	1.00
.34% NHB - 07.08.2025	0.99
.05% Embassy Office Parks REIT - 18.10.2026	0.96
.25% Cholamandalam Invest and Fin co ltd - 1.02.2024	0.96
0.08% IOT Utkal Energy Services Limited - 0.03.2025	0.96
Dthers	19.12
/MI	19.55
ICA	1.69



kotak life





INDIVIDUAL FUND PENSION BALANCED FUND II

(ULIF-046-24/01/10-PNBALFND2-107)

🚡 Market Outlook 🔓 Fund Performance 🔓 Contents 🔓 Individual Funds 🔓 Group Funds 🚮 🔇 🔪 🖂

Investment Objective

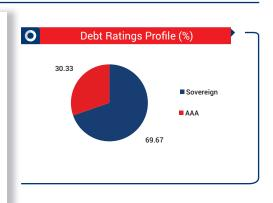
Aims for moderate growth by holding a diversified mix of equities and fixed interest instruments.

	Date of Inceptic	on 🕨 -
24 th Janu	ary 2010	
₹.	AUM (in Lakhs) -
64.62		
₹	NAV	-
31.5089		
<u>R</u>	Fund Manager	-
Equity : Debt :	Hemant Kanaw Manoj Bharadv	/ala
В	enchmark Deta	ails -
	0% (BSE 100); % (Crisil Composi	te Bond)
	Aodified Duration	on
Debt & M Market In	oney istruments :	1.28
	,	1.28

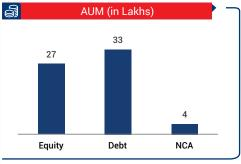
C	Asset Allocation		
	Approved (%)	Actual (%)	
Equity	30 - 60	43	
Gsec / Debt	20 - 70	36	
MMI / Others	00 - 40	21	

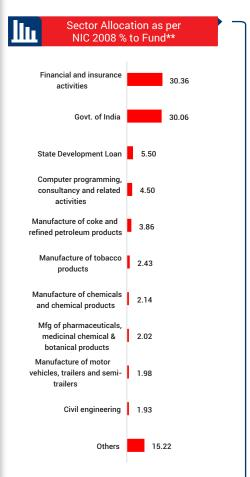
Performance Meter		
	Pension Balanced Fund II (%)	Benchmark (%)
1 month	2.1	2.9
3 months	4.6	5.9
6 months	3.4	4.5
1 year	4.2	4.2
2 years	11.4	17.0
3 years	10.6	13.7
4 years	8.1	10.3
5 years	8.0	10.3
6 years	8.4	10.6
7 years	9.2	10.8
10 years	11.1	11.5
Inception	9.5	9.6
Past performance is not necessarily indicative of future performance		

(iii) Portfolio	
Holdings	% to Fund
Equity	42.54
Reliance Industries Ltd	3.39
ICICI Bank Ltd	3.12
SBI ETF Nifty Bank	2.47
I T C Ltd	2.43
Infosys Ltd	2.40
HDFC Bank Ltd	2.25
Kotak Banking ETF - Dividend Payout Option	2.15
Larsen And Toubro Ltd	1.93
Tata Consultancy Services Ltd	1.69
Titan Industries Ltd	1.53
Axis Bank Ltd	1.40
Bharti Airtel Ltd	1.34
Asian Paints Ltd	1.26
UltraTech Cement Ltd	1.14
Maruti Suzuki India Ltd	0.98
ICICI Prudential Bank ETF Nifty Bank Index	0.93
Hindalco Industries Ltd	0.93
Bajaj Finance Ltd	0.90
Housing Development Finance Corp. Ltd	0.83
Cipla Ltd	0.80
Others	8.66
G-Sec	35.56
5.63% GOI - 12.04.2026	13.38
8.15% GOI FCI Bonds - 16.10.22	7.76
1.44% INFLATION INDEX GS 2023	6.41
8.30% Fertilizer Co GOI - 07.12.23	0.57
9.72% PN SDL - 28.08.2023	0.33
9.39% GJ SDL - 20.11.2023	0.32
8.72% TN SDL -19.09.2026	0.28
6.65% Fertilizer Co GOI - 29.01.23	0.26
8.84% PN SDL - 11.06.2024	0.26
9.69% PN SDL - 12.02.2024	0.24
Others	5.75
Corporate Debt	0.01
5.50% Britannia Industries Ltd - 03.06.2024	0.005
ММІ	15.47
NCA	6.43



kotak life





INDIVIDUAL FUND KOTAK PENSION BOND FUND

(ULIF-017-15/04/04-PNBNDFND-107)

🖺 Market Outlook 🔓 Fund Performance 🔓 Contents 🔓 Individual Funds 🔓 Group Funds 🚮 🔍 🔪 🖂

Investment Objective

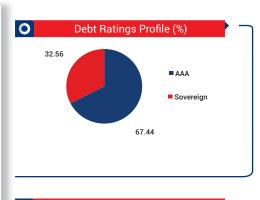
Aims to preserve capital and minimize downside risk, with investment in debt and government instruments.

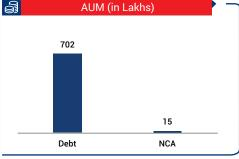
🛗 Date of Inception
15 th April 2004
👌 🛛 AUM (in Lakhs)
717.40
42.5990
😃 Fund Manager
Debt : Manoj Bharadwaj
🕂 Benchmark Details
Equity - 0% (NA); Debt - 100% (Crisil Composite Bond)
Modified Duration
Debt & Money
Market Instruments : 2.71

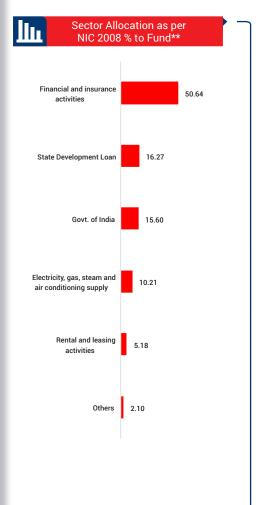
C	Asset Allocation	
	Approved (%)	Actual (%)
Gsec	00 - 75	45
Debt	25 - 100	37
MMI / Others	00 - 40	18

Performance Meter		Meter
	Pension Bond Fund (%)	Benchmark (%)
1 month	0.9	1.4
3 months	2.2	2.7
6 months	0.2	0.6
1 year	2.0	2.2
2 years	3.6	3.8
3 years	5.8	6.1
4 years	8.2	7.9
5 years	6.4	6.5
6 years	6.7	6.9
7 years	7.5	7.6
10 years	8.0	8.0
Inception	8.2	6.7

Holdings	% to Fund
G-Sec	44.88
1.44% INFLATION INDEX GS 2023	5.25
8.80% REC - 22.01.2029	2.98
8.06% REC - 27.03.2028	2.88
7.10% PFC - 11.01.2027	2.79
8.30% Fertilizer Co GOI - 07.12.23	1.86
8.29% NABARD - 24.01.2029	1.47
8.09% REC - 21.03.2028	1.45
8.01% REC - 24.03.2028	1.43
7.54% GOI - 23.05.2036	1.42
9.39% GJ SDL - 20.11.2023	0.90
Others	22.45
Corporate Debt	37.00
10.08% IOT Utkal Energy Services Limited - 20.03.2027	2.73
9.33% IRFC - 10.05.2026	1.49
8.90% PFC - 18.03.2028	1.49
8.63% REC - 25.08.2028	1.49
8.54% NHPC - 26.11.2028	1.48
9.35% PGC - 29.08.2025	1.48
8.78% NHPC - 11.02.2026	1.47
8.13% PGC - 25.04.2031	1.46
8.15% EXIM- 21.01.2030	1.45
9.47% LIC Housing Finance - 23.08.2024	1.45
Others	21.02
MMI	16.03
NCA	2.10







INDIVIDUAL FUND KOTAK PENSION GILT FUND

(ULIF-008-27/06/03-PNGLTFND-107)

🖺 Market Outlook 🔓 Fund Performance 🔓 Contents 🔓 Individual Funds 🔓 Group Funds 🚮 🔇 🔪 🖂

Investment Objective

Aims to preserve your capital and minimize your downside risk, with investment in debt and government instruments.

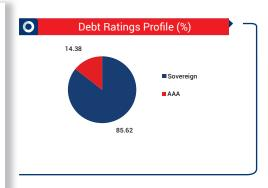
	Data of Incontion	
27 th Jur	Date of Inception ne 2003	
3	AUM (in Lakhs)	ך 🗖
180.85		
₹	NAV	ר 🕇
39.489	5	
	E	-
ж	Fund Manager	
Debt :	Manoj Bharadwaj	
	Benchmark Details	
. ,	0% (NA); 00% (IBEX)	

	Modified Durat	tion
Debt	& Money	
Mark	et Instruments :	2.34

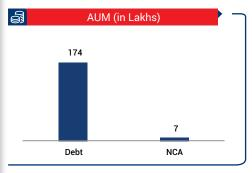
C	Asset Allocation		
	Approved (%)	Actual (%)	
Gsec	80 - 100	82	
MMI / Others	00 - 40	18	

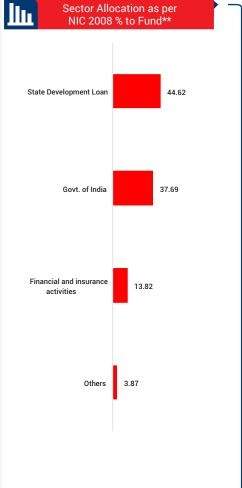
Performance Meter		
	Pension Gilt Fund (%)	Benchmark (%)
1 month	0.9	1.2
3 months	2.2	2.9
6 months	0.8	0.6
1 year	2.3	2.0
2 years	3.6	3.7
3 years	5.1	5.6
4 years	7.9	8.1
5 years	6.1	6.7
6 years	6.5	7.0
7 years	7.4	7.8
10 years	8.0	8.3
Inception	7.4	7.5
Past performance is not necessarily indicative of future performance		

Portfolio	
Holdings	% to Fund
G-Sec	82.31
1.44% INFLATION INDEX GS 2023	8.99
7.71% GJ SDL - 01.03.2027	6.43
7.38% MP SDL - 14.09.2026	6.36
6.65% Fertilizer Co GOI - 29.01.23	6.16
5.22% GOI - 15.06.2025	4.42
9.25% RJ SDL - 09.10.2023	4.32
7.00% GOI Fertilizer Bond - 10.12.22	3.96
8.91% MAH SDL - 05.09.2022	3.63
7.63% GOI - 17.06.2059	3.62
8.90% KA SDL - 19.12.2022	3.22
Others	31.21
MMI	13.82
NCA	3.87



🔀 kotak life





INDIVIDUAL FUND KOTAK PENSION FLOATING RATE FUND

(ULIF-022-07/12/04-PNFLTRFND-107)

🖺 Market Outlook 🔓 Fund Performance 🔓 Contents 🔓 Individual Funds 🔮 Group Funds 🚮 🗶 🔪 🖂



Investment Objective

Aims to preserve capital and minimize downside risk, with investment in debt and government instruments.

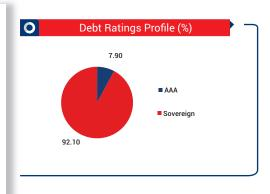
	Date of Inception	-
07 th Dece	ember 2004	
ě	AUM (in Lakhs)	ך 🛑
68.82		
₹	NAV	ך 🛑
32.2672		
Ж	Fund Manager	ך 🛑
Debt :	Manoj Bharadwaj	
<u>ар</u> В	enchmark Details	
Equity - 0 Debt - 10	% (NA); 0% (CRISIL Liquid)	
	Addition Duration	

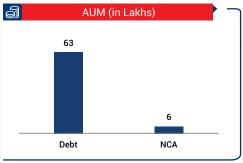
	Modified Dura	tion
Debt	& Money	
Mark	et Instruments :	0.66

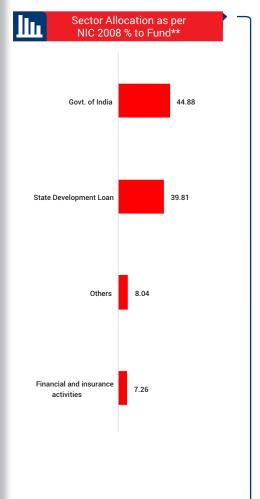
C	Asset Allocation	
	Approved (%)	Actual (%)
Gsec	00 - 75	47
Debt	25 - 100	37
MMI / Others	00 - 40	16

Performance Meter		
	Pension Floating Rate Fund (%)	Benchmark (%)
1 month	0.4	0.5
3 months	0.8	1.3
6 months	0.6	2.3
1 year	1.6	4.1
2 years	2.6	3.9
3 years	3.8	4.4
4 years	5.1	5.1
5 years	4.7	5.5
6 years	5.1	5.7
7 years	5.5	6.0
10 years	6.8	6.9
Inception	6.8	6.7
	ormance is not of future perfo	

📄 Portfolio	
Holdings	% to Fund
G-Sec	47.42
9.37% MAH SDL - 04.12.2023	20.49
8.84% PN SDL - 11.06.2024	5.69
8.90% MH SDL -19.12.2022	2.93
8.92% RJ SDL - 21.11.2022	2.93
8.51% PN SDL - 10.04.2023	2.88
8.15% GOI FCI Bonds - 16.10.22	2.81
6.13% GOI - 04.06.2028	2.49
8.30% Fertilizer Co GOI - 07.12.23	2.22
9.25% HR SDL 09.10.2023	2.12
9.65% TN SDL - 12.03.2024	1.21
Others	1.66
Corporate Debt	37.27
GOI FRB - 07.11.2024	37.27
MMI	7.26
NCA	8.04







INDIVIDUAL FUND PENSION MONEY MARKET FUND II

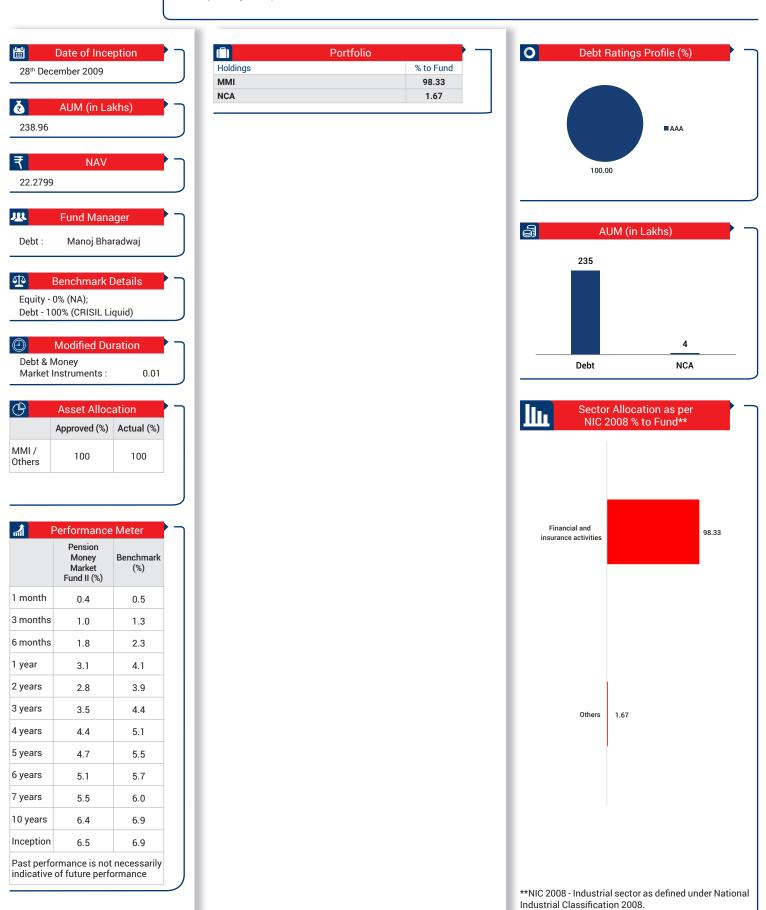
(ULIF-039-28/12/09-PNMNMKFND-107)

📱 Market Outlook 🔓 Fund Performance 🔓 Contents 🔓 Individual Funds 🔓 Group Funds 🚮 < 🔪 🖂



Investment Objective

Aims to protect your capital and not have downside risks



INDIVIDUAL FUND KOTAK ADVANTAGE MULTIPLIER FUND II

KOIAK ADVANIAGE MULIIPLIER FUND II (ULIF-026-21/04/06-ADVMULFND2-107)



🖺 Market Outlook 🔓 Fund Performance 🔓 Contents 🗳 Individual Funds 🗳 Group Funds 🚮 🔇 🔪 🖂

Investment Objective

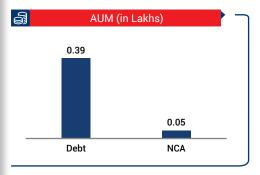
Aims for a high level of capital growth by holding a significant portion in equities. May experience high levels of shorter term volatility (downside risk).

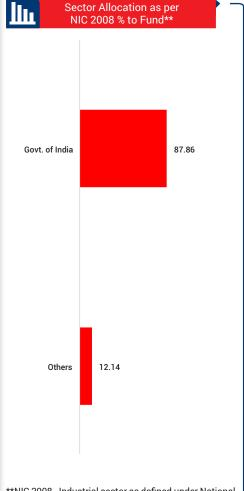
**	Date of Ince	ption	
21 st April 2006			
-			
Č	AUM (in La	khs)	-
0.44			_
₹	NAV		
19.473			
	-		_
W	Fund Mana	iger	
Equity : Debt :	Rohit Agar Manoj Bha		
Dept	мапој впа	rauwaj	_
বাঁহ	Benchmark [Details	
	50% (Nifty);		
Debt - 5	0% (Crisil Com	posite Bond)	_
	Modified Du	ration	• –
Debt &		ation	
Market Instruments : 3.96			
(14)	Asset Alloc	ation	
	Approved (%)	Actual (%)	
Equity	00 - 100	0	
Gsec / Debt	00 - 100	88	
MMI / Others	00 - 40	12	

Performance Meter		
	Kotak Advantage Multiplier Fund II (%)	Benchmark (%)
1 month	0.6	2.4
3 months	1.5	5.0
6 months	-1.0	3.3
1 year	-1.7	3.3
2 years	-0.3	14.3
3 years	0.9	12.3
4 years	2.4	10.0
5 years	2.0	9.9
6 years	2.2	10.1
7 years	2.5	10.3
10 years	3.4	10.8
Inception	4.2	9.5
Past performance is not necessarily indicative of future performance		

Portfolio	
Holdings	% to Fund
G-Sec	87.86
7.17% GOI - 08.01.2028	80.18
9.20% GOI - 30.09.2030	7.68
MMI	0.00
NCA	12.14







INDIVIDUAL FUND DISCONTINUED POLICY FUND

(ULIF-050-23/03/11-DISPOLFND-107)

📱 Market Outlook 🔓 Fund Performance 🗳 Contents 🗳 Individual Funds 🗳 Group Funds 🚮 🔇 🔪 🖂

Investment Objective

Aims to provide secure returns to policies in the discontinued state, by investing in low-risk debt instruments.

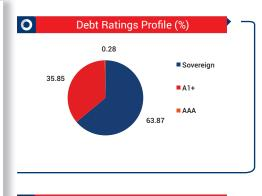
*	Date of Inception	ר '
23 rd Ma	rch 2011	J
٢	AUM (in Lakhs)	ר י
63,429.	18	
₹	NAV	ר '
20.610		
ж	Fund Manager	ך
Debt :	Manoj Bharadwaj	J
₫ ₽	Benchmark Details	ך 🛑
Debt - 1	00% (CRISIL Liquid)	

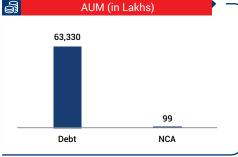
	Modified Dura	tion
Debt	& Money	
Mark	et Instruments :	0.49

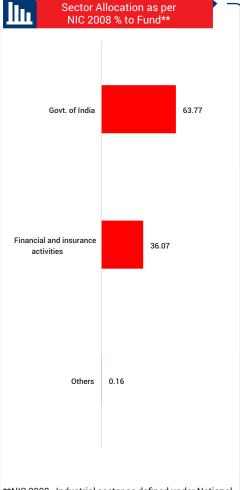
C	Asset Allocation	
	Approved (%)	Actual (%)
Gsec	60 - 100	64
MMI / Others	00 - 40	36

n Performance Meter		
	Discontinued Policy Fund (%)	Benchmark (%)
1 month	0.4	0.5
3 months	0.9	1.3
6 months	1.8	2.3
1 year	2.3	4.1
2 years	3.3	3.9
3 years	3.8	4.4
4 years	4.4	5.1
5 years	4.7	5.5
6 years	5.0	5.7
7 years	5.3	6.0
10 years	6.2	6.9
Inception	6.5	7.1
Past performance is not necessarily indicative of future performance		

🗐 Portfolio	
Holdings	% to Fund
G-Sec	63.77
364 Days T Bill - 02.03.2023	17.26
6.84% GOI - 19.12.2022	11.46
364 Days T Bill - 20.04.2023	9.61
364 Days T Bill - 04.05.2023	5.35
364 Days T Bill - 25.05.2023	5.29
364 Days T Bill - 27.04.2023	4.59
364 Days T Bill - 05.01.2023	3.87
364 Days T Bill - 15.06.2023	2.25
364 Days T Bill - 12.04.2023	1.53
364 Days T Bill - 20.07.2023	1.49
Others	1.06
MMI	36.07
NCA	0.16







**NIC 2008 - Industrial sector as defined under National Industrial Classification 2008.

kotak life

GROUP FUNDS

KOTAK GROUP PRUDENT FUND



🖺 Market Outlook 🔓 Fund Performance 🔓 Contents 🔓 Individual Funds 🗳 Group Funds 🚮 🔇 🔪 🖂 **KOTAK GROUP KOTAK GROUP KOTAK GROUP KOTAK GROUP** DYNAMIC FLOOR FUND **BALANCED FUND BOND FUND GILT FUND KOTAK GROUP MONEY KOTAK GROUP KOTAK GROUP SECURE KOTAK GROUP SHORT** MARKET FUND **TERM BOND FUND FLOATING RATE FUND CAPITAL FUND**

GROUP FUND KOTAK GROUP DYNAMIC FLOOR FUND

(ULGF-015-07/01/10-DYFLRFND-107)

📱 Market Outlook 🔓 Fund Performance 📲 Contents 🔓 Individual Funds 🗳 Group Funds 🚮 < 📡

Investment Objective

Aims to provide stable long term inflation beating growth over the medium to longer term and defend capital against short term capital shocks. Is likely to out-perform traditional balanced or equity funds during sideways or falling markets and shadow the rising equity markets.

**	Date of Ince	ption	
07 th Ja	nuary 2010		
₹	AUM (in La	khs)	
429.87			
	NAV		
33.200			
33.200	0		
Щ	Fund Mana	iger	
Equity			
Debt :	Manoj Bha	iradwaj	
Debt	y - 30% (Nifty) - 70% (Crisil Cor Modified Du Money - Instruments :		d)
(\mathbf{P})	Asset Alloc	ation	
	Approved (%)	Actual (%)	
Equity	00 - 60	8	
Gsec / Debt	00 - 100	72	
MMI /	00 - 40	20	

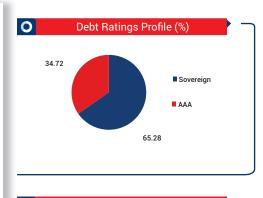
1	Performance	Meter
	Kotak Group Dynamic Floor Fund (%)	Benchmark (%)
1 month	0.8	2.0
3 months	2.0	4.1
6 months	0.9	2.3
1 year	1.9	2.9
2 years	4.0	10.1
3 years	2.0	9.9
4 years	3.4	9.3
5 years	3.5	8.6
6 years	4.4	8.9
7 years	5.5	9.3
10 years	6.5	9.8
Inception	5.9	8.8
Past performance is not necessarily indicative of future performance		

00 - 40

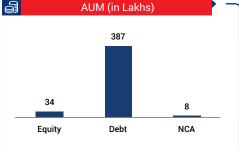
Others

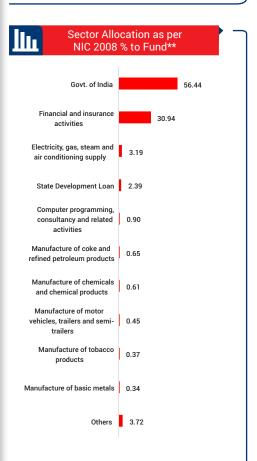
20

Portfolio	
Holdings	% to Fund
Equity	7.96
Reliance Industries Ltd	0.60
ICICI Bank Ltd	0.50
Infosys Ltd	0.47
I T C Ltd	0.37
SBI ETF Nifty Bank	0.36
Housing Development Finance Corp. Ltd	0.36
HDFC Bank Ltd	0.34
Larsen And Toubro Ltd	0.33
Hindustan Unilever Ltd	0.28
Tata Consultancy Services Ltd	0.28
ICICI Prudential Bank ETF Nifty Bank Index	0.26
Bharti Airtel Ltd	0.25
Kotak Banking ETF - Dividend Payout Option	0.23
Maruti Suzuki India Ltd	0.19
Asian Paints Ltd	0.19
Axis Bank Ltd	0.17
Mahindra & Mahindra Ltd	0.16
Sun Pharmaceuticals Ltd	0.16
Bajaj Finance Ltd	0.15
Titan Industries Ltd	0.13
Others	2.19
G-Sec	58.83
7.37% GOI - 16.04.2023	23.42
6.18% GOI - 04.11.2024	11.53
6.79% GOI - 15.05.2027	11.52
8.15% GOI FCI Bonds - 16.10.22	4.67
9.20% GOI - 30.09.2030	2.61
1.44% INFLATION INDEX GS 2023	1.53
7.65% RJ SDL - 29.11.2027	0.41
6.67% GOI - 17.12.2050	0.36
7.62% KA SDL - 01.11.2027	0.26
7.26% HR SDL 28.06.2027	0.25
Others	2.27
Corporate Debt	12.68
9.30% PGC - 28.06.2023	2.96
8.90% PFC - 18.03.2028	2.48
8.63% REC - 25.08.2028	2.48
7.85% PFC - 03.04.2028	2.39
7.62% EXIM- 01.09.2026	2.36
ММІ	18.61
NCA	1.92



kotak life





GROUP FUND KOTAK GROUP BALANCED FUND

(ULGF-003-27/06/03-BALFND-107)

🚡 Market Outlook 🔓 Fund Performance 🔓 Contents 🔓 Individual Funds 🔓 Group Funds 🚮 🔇 🔪 🖂

Investment Objective

Aims for moderate growth by holding a diversified mix of equities and fixed interest instruments. May also be susceptible to moderate levels of shorter-term volatility (downside risk).

	Date of Ince	ption	
27 th Jur	ne 2003		
ě	AUM (in La	khs)	-
1,46,69	4.41		
1	NAV		
103.873	34		
			_
<u>R</u>	Fund Mana	<u> </u>	
Equity: Debt :	Rohit Agar Manoj Bha		
			_
ন্ত	Benchmark [Details	- (
	- 60% (BSE 10	/	
Debt -	40% (Crisil Con	nposite Bon	d)
	Modified Du	retion	-
Debt &			
	Instruments :	3.82	
C	Asset Alloc	ation	- (
	Approved (%)	Actual (%)	
Equity	30 - 60	58	
Gsec / Debt	20 - 70	34	

1	Performance	Meter
	Kotak Group Balanced Fund (%)	Benchmark (%)
1 month	2.5	2.9
3 months	5.8	5.9
6 months	3.5	4.5
1 year	3.6	4.2
2 years	16.9	17.0
3 years	14.0	13.7
4 years	11.0	10.3
5 years	10.4	10.3
6 years	10.5	10.6
7 years	11.0	10.8
10 years	12.5	11.5
Inception	13.0	11.7
Past performance is not necessarily indicative of future performance		

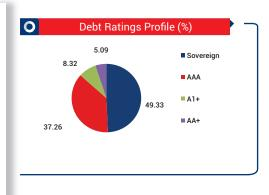
00 - 40

8

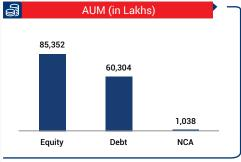
MML/

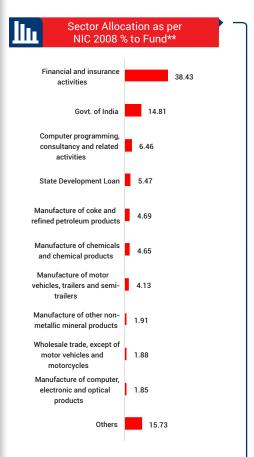
Others

Portfolio	
Holdings	% to Fund
Equity	58.18
ICICI Bank Ltd	4.91
Reliance Industries Ltd	4.23
Infosys Ltd	3.63
Axis Bank Ltd	2.33
Maruti Suzuki India Ltd	2.11
State Bank of India	1.82
HDFC Bank Ltd	1.76
Hindustan Unilever Ltd	1.74
I T C Ltd	1.71
ICICI Prudential Bank ETF Nifty Bank Index	1.64
SBI ETF Nifty Bank	1.64
Larsen And Toubro Ltd	1.57
UltraTech Cement Ltd	1.57
	1.55
Bajaj Finance Ltd	1.53
Mahindra & Mahindra Ltd	
Kotak Banking ETF - Dividend Payout Option	1.43
Tata Consultancy Services Ltd	1.41
SBI Life Insurance Company Ltd	1.26
S R F Ltd	1.15
Bharti Airtel Ltd	1.14
Others	18.16
	22.92
7.38% GOI - 20.06.2027	3.05
6.54% GOI - 17.01.2032	2.82
7.54% GOI - 23.05.2036	2.28
6.24% MH SDL - 11.08.2026	1.76
7.26% GOI - 22.08.2032	1.73
7.10% GOI - 18.04.2029	1.05
7.61% GOI - 09.05.2030	1.05
8.54% REC - 15.11.2028	0.68
7.08% MP SDL - 09.03.2029	0.58
1.44% INFLATION INDEX GS 2023	0.58
Others	7.34
Corporate Debt	10.70
7.38% Cholamandalam Invest and Fin co Ltd - 31.07.2024	1.06
6.99% IRFC - 04.06.2041	0.98
5.65% Bajaj Finance Ltd - 10.05.2024	0.80
7.05% Embassy Office Parks REIT - 18.10.2026	0.71
8.56% REC - 29.11.2028	0.68
7.34% NHB - 07.08.2025	0.60
8.55% HDFC - 27.03.2029	0.60
7.28% HDFC - 01.03.2024	0.50
7.40% Muthoot Finance Ltd - 05.01.2024	0.46
6.25% Cholamandalam Invest and Fin co ltd - 21.02.2024	0.40
Others	3.91
MMI	7.49
NCA	0.71



kotak life





GROUP FUND

KOTAK GROUP BOND FUND (ULGF-004-15/04/04-BNDFND-107)

🖺 Market Outlook 🔓 Fund Performance 🔓 Contents 🔓 Individual Funds 🔓 Group Funds 🚮 🔇 🔪 🖂

Investment Objective

Returns will be in line with those of fixed interest instruments, and may provide little protection against unexpected inflation increases. Will preserve capital and minimize downside risk, with investment in debt and government instruments.

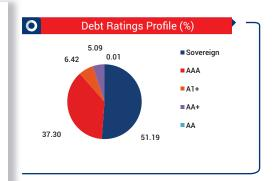
Date of Inception
15 th April 2004
👌 AUM (in Lakhs)
2,44,766.47
46.0059
😃 Fund Manager
Debt : Manoj Bharadwaj
Benchmark Details
Equity - 0% (NA) Debt - 100% (Crisil Composite Bond)
Debt - 100% (Chsil Composite Bolid)
Modified Duration
Debt & Money
Market Instruments : 3.89

C	Asset Allocation	
	Approved (%)	Actual (%)
Gsec	00 - 75	56
Debt	25 - 100	28
MMI / Others	00 - 40	16

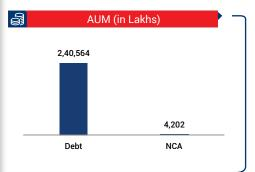
1	Performance Meter		
	Kotak Group Bond Fund (%)	Benchmark (%)	
1 month	1.0	1.4	
3 months	2.2	2.7	
6 months	0.9	0.6	
1 year	1.6	2.2	
2 years	3.5	3.8	
3 years	6.0	6.1	
4 years	8.4	7.9	
5 years	6.7	6.5	
6 years	7.0	6.9	
7 years	7.8	7.6	
10 years	8.4	8.0	
Inception	8.7	6.7	

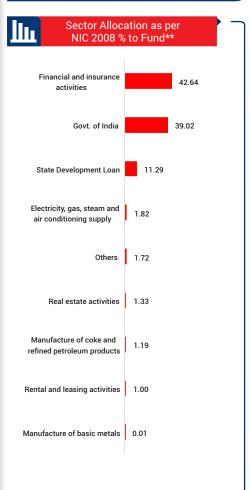
Past performance is not necessarily	y
indicative of future performance	

📋 Portfolio	
Holdings	% to Fund
G-Sec	55.57
6.54% GOI - 17.01.2032	9.71
7.38% GOI - 20.06.2027	8.44
7.54% GOI - 23.05.2036	5.76
7.26% GOI - 22.08.2032	4.57
7.10% GOI - 18.04.2029	2.65
6.24% MH SDL - 11.08.2026	2.65
6.79% GOI - 26.12.2029	1.76
8.54% REC - 15.11.2028	1.67
6.45% REC - 07.01.2031	1.51
7.08% MP SDL - 09.03.2029	1.44
Others	15.41
Corporate Debt	28.04
7.38% Cholamandalam Invest and Fin co Ltd - 31.07.2024	2.25
8.55% HDFC - 27.03.2029	1.60
7.09% HDB Financial services Ltd - 17.04.2023	1.55
8.56% REC - 29.11.2028	1.54
7.34% NHB - 07.08.2025	1.52
5.65% Bajaj Finance Ltd - 10.05.2024	1.49
6.25% Cholamandalam Invest and Fin co ltd - 21.02.2024	1.48
7.05% Embassy Office Parks REIT - 18.10.2026	1.33
5.10% Sundaram Finance - 01.12.2023	1.10
7.40% Muthoot Finance Ltd - 05.01.2024	0.91
Others	13.27
MMI	14.67
NCA	1.72



kotak life





GROUP FUND

KOTAK GROUP GILT FUND (ULGF-002-27/06/03-GLTFND-107)

🖺 Market Outlook 🔓 Fund Performance 🔓 Contents 🔓 Individual Funds 🔓 Group Funds 🚮 🔇 🔪 🖂

cokotak life

Investment Objective

Returns will be in line with those of fixed interest instruments, and may provide little protection against unexpected inflation increases. Will preserve capital and minimize downside risk, with investment in debt and government instruments.

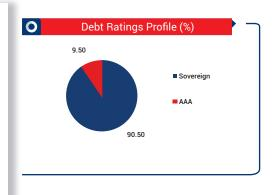
	Date of Inception	• -
27 th June	2003	
ě	AUM (in Lakhs)	ך 🛑
12,141.3	1	
₹	NAV	ר 🕇
40.5611		
ж	Fund Manager	ך 🛑
Debt :	Manoj Bharadwaj	
ণ্ট্র 🛛 🖻	enchmark Details	ר
. ,	0% (NA) 00% (IBEX)	

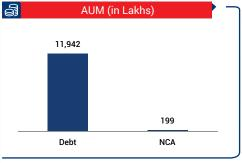
	Modified Durat	ion
Debt	& Money	
Marl	ket Instruments :	4.45

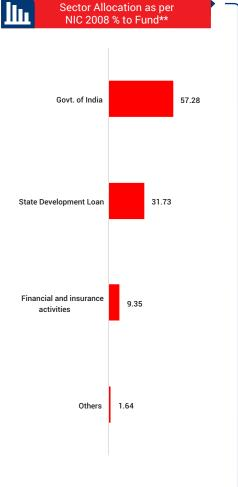
C	Asset Allocation	
	Approved (%)	Actual (%)
Gsec	80 - 100	89
MMI / Others	00 - 20	11

Performance Meter		
	Kotak Group Gilt Fund (%)	Benchmark (%)
1 month	1.2	1.2
3 months	2.3	2.9
6 months	1.0	0.6
1 year	1.7	2.0
2 years	3.2	3.7
3 years	5.2	5.6
4 years	8.0	8.1
5 years	6.3	6.7
6 years	6.6	7.0
7 years	7.6	7.8
10 years	8.2	8.3
Inception	7.6	7.5
Past performance is not necessarily indicative of future performance		

Portfolio	
Holdings	% to Fund
G-Sec	89.01
7.38% GOI - 20.06.2027	9.93
6.54% GOI - 17.01.2032	8.18
7.26% GOI - 22.08.2032	6.18
6.24% MH SDL - 11.08.2026	5.31
7.08% MP SDL - 09.03.2029	4.45
7.69% GOI - 17.06.2043	4.25
GOI FRB - 22.09.2033	4.14
7.10% GOI - 18.04.2029	4.09
7.54% GOI - 23.05.2036	3.95
7.65% TN SDL -06.12.2027	3.26
Others	35.27
MMI	9.35
NCA	1.64







GROUP FUND KOTAK GROUP FLOATING RATE FUND

(ULGF-005-07/12/04-FLTRFND-107)

🖞 Market Outlook 🖺 Fund Performance 🗳 Contents 🗳 Individual Funds 🗳 Group Funds 🚮 🔇 🔪 🖂

kotak life

Investment Objective

Returns will be in line with those of fixed interest instruments, and may provide little protection against unexpected inflation increases Will preserve capital and minimize downside risk, with investment in debt and government instruments.

🛗 Date of Inception	ר
07 th December 2004	
者 🛛 AUM (in Lakhs)	ר
8,976.78	
₹ NAV	ר
34.6538	J
😃 Fund Manager	ר
Debt : Manoj Bharadwaj	
	\mathcal{I}
Benchmark Details	ר ^י
Equity - 0% (NA)	
Debt - 100% (CRISIL Liquid)	
	-
Modified Duration	

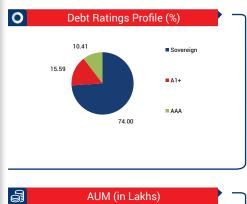
C	Asset Allocation	
	Approved (%)	Actual (%)
Gsec	00 - 75	30
Debt	25 - 100	50
MMI / Others	00 - 40	20

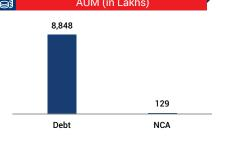
0.46

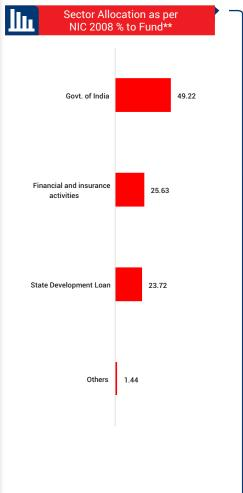
Market Instruments :

Performance Meter		
	Kotak Group Floating Rate Fund (%)	Benchmark (%)
1 month	0.5	0.5
3 months	1.0	1.3
6 months	1.2	2.3
1 year	2.3	4.1
2 years	3.2	3.9
3 years	4.3	4.4
4 years	5.6	5.1
5 years	5.2	5.5
6 years	5.6	5.7
7 years	6.0	6.0
10 years	7.3	6.9
Inception	7.3	6.7

📄 Portfolio	
Holdings	% to Fund
G-Sec	30.39
9.37% MAH SDL - 04.12.2023	11.12
8.92% RJ SDL - 21.11.2022	4.60
8.62% MAH SDL - 20.02.2023	2.25
8.84% PN SDL - 11.06.2024	2.11
8.30% Fertilizer Co GOI - 07.12.23	1.62
8.15% GOI FCI Bonds - 16.10.22	1.22
8.68% GJ SDL - 06.02.2023	1.19
8.28% GOI - 21.09.2027	1.17
6.84% GOI - 19.12.2022	1.12
5.22% GOI - 15.06.2025	0.99
Others	3.00
Corporate Debt	50.36
GOI FRB - 07.11.2024	34.29
GOI FRB - 22.09.2033	8.26
HDB Financial services Ltd FBIL MIBOR 3M - 20.10.2022	7.81
MMI	17.82
NCA	1.44





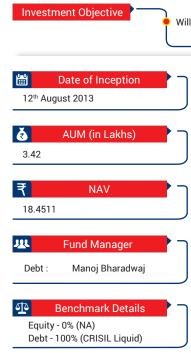


GROUP FUND KOTAK GROUP MONEY MARKET FUND

(ULGF-001-27/06/03-MNMKFND-107)

🔓 Market Outlook 🔓 Fund Performance 🗳 Contents 🗳 Individual Funds 🗳 Group Funds 🚮 🔍 🔪 🖂





Modified Duration
 Debt & Money
 Market Instruments : 0.003

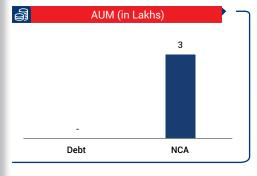
œ	Asset Allocation	
	Approved (%)	Actual (%)
MMI / Others	100	100


Performance Meter		
	Kotak Group Money Market Fund (%)	Benchmark (%)
1 month	-0.1	0.5
3 months	0.0	1.3
6 months	0.7	2.3
1 year	0.6	4.1
2 years	6.0	3.9
3 years	9.0	4.4
4 years	7.6	5.1
5 years	7.0	5.5
6 years	6.6	5.7
7 years	6.5	6.0
10 years	n.a	n.a
Inception	7.0	6.8
Past performance is not necessarily indicative of future performance		

Will protect capital and not have downside risks.

	Portfolio	
Holdings		% to Fund
MMI		0.00
NCA		100.00

0	Debt Ratings Profile (%)
	■AAA 100.00





GROUP FUND KOTAK GROUP SECURE CAPITAL FUND

(ULGF-016-12/04/11-SECCAPFND-107)

📱 Market Outlook 🔓 Fund Performance 📲 Contents 🔓 Individual Funds 🗳 Group Funds 🚮 🗶 📡

kotak life

Investment Objective

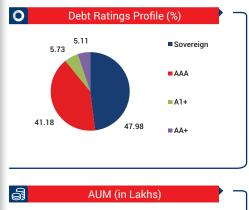
The portfolio will consist of highly rated debt instruments including corporate debt and infrastructure debt assets as defined in the IRDA regulations, Government securities and short term investments.

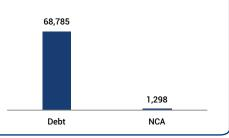


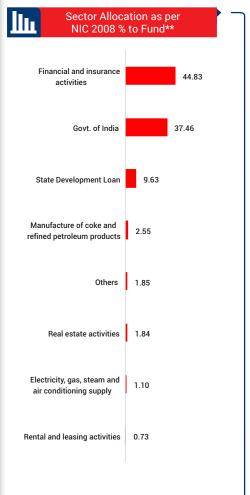
Asset Allocation			
	Approved (%)	Actual (%)	
Gsec	00 - 75	53	
Debt	25 - 100	32	
MMI / Others	00 - 40	15	

A Performance Meter		
	Kotak Group Secure Capital Fund (%)	Benchmark (%)
1 month	1.0	1.4
3 months	2.2	2.7
6 months	0.8	0.6
1 year	1.4	2.2
2 years	3.4	3.8
3 years	5.8	6.1
4 years	8.2	7.9
5 years	6.5	6.5
6 years	6.8	6.9
7 years	7.6	7.6
10 years	8.2	8.0
Inception	8.5	8.0
Past performance is not necessarily indicative of future performance		

🗐 Portfolio	
Holdings	% to Fund
G-Sec	52.58
7.38% GOI - 20.06.2027	11.71
6.54% GOI - 17.01.2032	5.97
7.54% GOI - 23.05.2036	4.87
7.26% GOI - 22.08.2032	4.81
7.10% GOI - 18.04.2029	2.83
6.24% MH SDL - 11.08.2026	2.04
6.45% REC - 07.01.2031	1.76
6.79% GOI - 26.12.2029	1.71
8.54% REC - 15.11.2028	1.54
6.99% UP SDL - 27.10.2031	1.53
Others	13.81
Corporate Debt	31.72
7.09% HDB Financial services Ltd - 17.04.2023	2.46
6.83% HDFC - 08.01.2031	2.06
7.05% Embassy Office Parks REIT - 18.10.2026	1.84
7.38% Cholamandalam Invest and Fin co Ltd - 31.07.2024	1.82
6.25% Cholamandalam Invest and Fin co ltd - 21.02.2024	1.76
7.34% NHB - 07.08.2025	1.68
5.65% Bajaj Finance Ltd - 10.05.2024	1.58
8.55% HDFC - 27.03.2029	1.55
6.99% IRFC - 04.06.2041	1.35
8.56% REC - 29.11.2028	1.26
Others	14.34
MMI	13.84
NCA	1.85







GROUP FUND KOTAK GROUP SHORT TERM BOND FUND

(ULGF-018-18/12/13-SHTRMBND-107)

🖞 Market Outlook 🔓 Fund Performance 🔓 Contents 🗳 Individual Funds 🗳 Group Funds 🚮 🔇 🔪 🖂



Investment Objective

Will generate stable returns through investments in a suitable mix of debt and money market instruments.

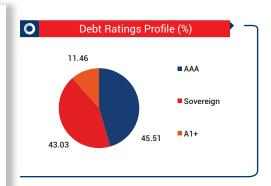
Date of Inception
19 th October 2015
AUM (in Lakhs)
47,219.59
₹ NAV
15.1762
😃 Fund Manager
Fund Manager Debt : Manoj Bharadwaj
Debt : Manoj Bharadwaj
Debt : Manoj Bharadwaj
Debt : Manoj Bharadwaj Debt : Manoj Bharadwaj Image: State of the state

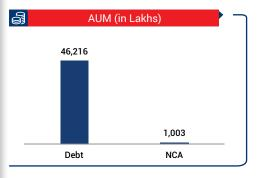
G	Asset Allocation	
	Approved (%)	Actual (%)
Gsec	00 - 50	32
Debt	25 - 75	39
MMI / Others	10 - 75	29

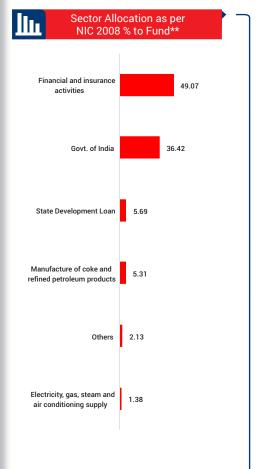
Performance Meter		
	Kotak Group Short Term Bond Fund (%)	Benchmark (%)
1 month	0.5	0.8
3 months	1.5	1.8
6 months	1.1	1.1
1 year	2.0	3.0
2 years	3.3	4.5
3 years	4.8	6.4
4 years	6.1	7.3
5 years	5.6	6.7
6 years	5.9	7.0
7 years	n.a	n.a
10 years	n.a	n.a
Inception	6.3	7.3

Past performance is not necessaril indicative of future performance

🗐 Portfolio	
Holdings	% to Fund
G-Sec	31.64
5.74% GOI - 15.11.2026	9.12
7.32% GOI - 28.01.2024	5.36
5.63% GOI - 12.04.2026	4.99
6.18% GOI - 04.11.2024	4.20
8.22% TN SDL - 13.05.2025	3.28
GOI FRB - 22.09.2033	1.85
9.37% MAH SDL - 04.12.2023	0.87
9.50% GJ SDL - 11.09.2023	0.44
7.59% GOI - 11.01.2026	0.43
9.69% PN SDL - 12.02.2024	0.22
Others	0.88
Corporate Debt	38.76
7.40% REC - 26.11.2024	5.35
07.17% RIL - 07.11.22	5.31
6.65% HUDCO - 15.06.2023	5.28
5.44% NABARD - 05.02.2024	4.46
5.14% NABARD - 31.01.2024	4.13
7.35% Bajaj Finance Ltd - 10.11.2022	3.55
5.10% Sundaram Finance - 01.12.2023	1.65
7.09% HDB Financial services Ltd - 17.04.2023	1.47
5.45% NTPC - 15.10.2025	1.38
7.85% PFC - 03.04.2028	1.32
Others	4.87
ММІ	27.47
NCA	2.13







GROUP FUND KOTAK GROUP PRUDENT FUND

(ULGF-019-04/07/17-KGPFFND-107)

🚡 Market Outlook 🔓 Fund Performance 🔓 Contents 🔓 Individual Funds 🔓 Group Funds 🚮 🔇 🔪 🖂

Investment Objective

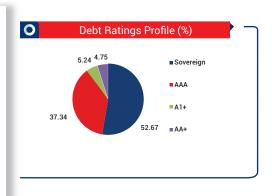
Aims to provide enhanced long term returns by taking a moderate exposure to equity and equity related securities and active management of a fixed income portfolio.

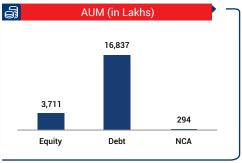
**	Date of Incep	tion 🔰 🗖
01 st June	2018	
₹	AUM (in Lak	ıs)
20,842.39	9	
₹	NAV	
14.5375		
Ж	Fund Manag	er 🕨 🗖
Equity :	Rohit Agarw	
Debt :	Manoj Bhara	adwaj
	an abus auls Da	
₫ <mark>₽</mark> B	enchmark De	talls
20% BSE 10	00 & 80% Crisil C	omposite Bond
	Modified Dura	tion 🔷 🗖
Debt & M	oney Istruments :	3.67
warket Ir	istruments :	3.07

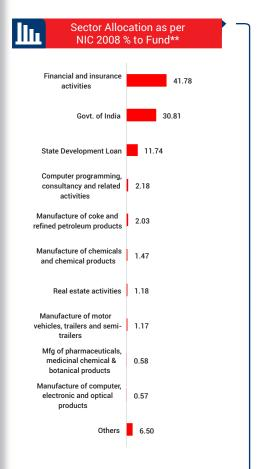
C	Asset Allocation	
	Approved (%)	Actual (%)
Equity	00 - 20	18
Gsec / Debt	40 - 100	62
MMI / Others	00 - 40	20

Performance Meter		
	Kotak Group Prudent Fund (%)	Benchmark (%)
1 month	1.4	1.9
3 months	3.2	3.8
6 months	2.0	1.9
1 year	2.3	3.0
2 years	7.3	8.2
3 years	8.0	8.8
4 years	9.1	8.9
5 years	n.a	n.a
6 years	n.a	n.a
7 years	n.a	n.a
10 years	n.a	n.a
Inception	9.2	9.1
Past performance is not necessarily indicative of future performance		

Portfolio	
Holdings	% to Fund
Equity	17.81
CICI Bank Ltd	1.40
Reliance Industries Ltd	1.31
nfosys Ltd	1.07
Axis Bank Ltd	0.70
Maruti Suzuki India Ltd	0.67
HDFC Bank Ltd	0.66
State Bank of India	0.59
SBI ETF Nifty Bank	0.55
T C Ltd	0.55
Tata Consultancy Services Ltd	0.55
Larsen And Toubro Ltd	0.49
Hindustan Unilever Ltd	0.49
Kotak Banking ETF - Dividend Payout Option	0.47
Bajaj Finance Ltd	0.47
Mahindra & Mahindra Ltd	0.40
UltraTech Cement Ltd	0.40
ICICI Prudential Bank ETF Nifty Bank Index	0.38
SBI Life Insurance Company Ltd	0.37
S R F Ltd	0.36
Bharti Airtel Ltd	0.35
Others	5.59
G-Sec	44.82
7.38% GOI - 20.06.2027	9.63
7.54% GOI - 23.05.2036	4.91
5.24% MH SDL - 11.08.2026	4.18
7.10% GOI - 18.04.2029	3.55
6.79% GOI - 26.12.2029	3.40
6.54% GOI - 17.01.2032	3.40
7.17% GOI - 08.01.2028	2.00
6.99% UP SDL - 27.10.2031	1.58
9.50% GJ SDL - 11.09.2023	1.56
6.85% NABARD - 21.03.2031	
	1.02
Others Corporate Debt	10.01 16.68
6.99% IRFC - 04.06.2041	3.64
5.25% Cholamandalam Invest and Fin co ltd - 21.02.2024	1.50
7.34% NHB - 07.08.2025	1.40
7.38% Cholamandalam Invest and Fin co Ltd - 31.07.2024	1.24
7.05% Embassy Office Parks REIT - 18.10.2026	1.18
5.65% Bajaj Finance Ltd - 10.05.2024	1.12
7.40% Muthoot Finance Ltd - 05.01.2024	0.76
9.24% LIC Housing Finance - 30.09.2024	0.60
8.56% REC - 29.11.2028	0.50
5.78% HDFC - 25.11.2025	0.51
Others	4.21
MMI	19.27







**NIC 2008 - Industrial sector as defined under National Industrial Classification 2008.

kotak life

ANNEXURE



🖺 Market Outlook 🔓 Fund Performance 🔓 Contents 🔓 Individual Funds 🗳 Group Funds 🚮 🔇 🔪 🖂

The Break-up of Others is as given below

Equity	Classic Opportunities Fund
Others	31.34
SBI ETF Nifty Bank	1.44
Hero Honda Motors Ltd	1.32
Titan Industries Ltd	1.30
Sun Pharmaceuticals Ltd	1.12
United Spirits Ltd	1.05
Bharat Electronics Ltd	1.01
V I P Industries Ltd	1.00
Brigade Enterprises Ltd	0.98
Cummins India Ltd	0.97
Asian Paints Ltd	0.97
J B Chemicals & Pharmaceuticals Ltd	0.96
Astral Poly Technik Ltd	0.96
HCL Technologies Ltd	0.95
Honeywell Automation India Ltd	0.93
Century Plyboards India Ltd	0.93
P I Industries Ltd	0.92
Wipro Ltd	0.91
Tata Steel Ltd	0.86
Torrent Pharmaceuticals Ltd	0.84
Tata Motors Ltd	0.80
Apollo Hospitals Enterprise Ltd	0.79
Bandhan Bank Limited	0.74
Cipla Ltd	0.74
P N C Infratech Ltd	0.73
Balrampur Chini Mills Ltd	0.69
United Breweries LTD	0.69
Jubilant Foodworks Ltd	0.68
Dixon Technologies India Ltd	0.66
ICICI Prudential IT ETF	0.60
Angel Broking Ltd	0.57
Interglobe Aviation Ltd	0.54
Godrej Consumer Products Limited	0.52
Tata Power Company Ltd	0.52
Vedant Fashions Ltd	0.50
Ashok Leyland Ltd	0.50
Kotak IT ÉTF	0.46
Polycab India Limited	0.46
Jindal Steel and Power Ltd	0.25
Zensar Technologies Limited	0.19
PB Fintech Limited	0.15
Lakshmi Machine Works Ltd	0.10

Equity	Balanced Fund
Others	17.56
P I Industries Ltd	0.89
Hero Honda Motors Ltd	0.81
J B Chemicals & Pharmaceuticals Ltd	0.72
Sun Pharmaceuticals Ltd	0.71
Titan Industries Ltd	0.71
Honeywell Automation India Ltd	0.69
Asian Paints Ltd	0.68
Cummins India Ltd	0.63
V I P Industries Ltd	0.62
Jindal Steel and Power Ltd	0.62
Somany Ceramics Ltd	0.59
Bata India Ltd	0.59
Bandhan Bank Limited	0.58
Bharat Electronics Ltd	0.57
Hindalco Industries Ltd	0.54
United Breweries LTD	0.53
Crompton Greaves Consumer Electricals Limited	0.52
Ashok Leyland Ltd	0.52
Housing Development Finance Corp. Ltd	0.49
United Spirits Ltd	0.49
Persistent Systems Limited	0.49
Brigade Enterprises Ltd	0.48
Dixon Technologies India Ltd	0.44
Godrej Consumer Products Limited	0.44
Wipro Ltd	0.41
Apollo Hospitals Enterprise Ltd	0.41
Greenpanel Industries Limited	0.39
Balrampur Chini Mills Ltd	0.38
Shree Cement Ltd	0.33
Interglobe Aviation Ltd	0.31
Zensar Technologies Limited	0.28
Torrent Pharmaceuticals Ltd	0.19
HCL Technologies Ltd	0.16
Angel Broking Ltd	0.14
Dalmia Bharat Limited	0.13
Bharti Airtel Limited Partly Paid Up	0.03
Lakshmi Machine Works Ltd	0.03
Cipla Ltd	0.01

Equity	Frontline Equity Fund
Others	28.26
P I Industries Ltd	1.36
Housing Development Finance Corp. Ltd	1.32
Hero Honda Motors Ltd	1.29
J B Chemicals & Pharmaceuticals Ltd	1.14
Honeywell Automation India Ltd	1.13
Titan Industries Ltd	1.06
Sun Pharmaceuticals Ltd	1.06
V I P Industries Ltd	1.04
Asian Paints Ltd	0.99
Cummins India Ltd	0.96
Bandhan Bank Limited	0.92
United Breweries LTD	0.88
Bata India Ltd	0.87
Somany Ceramics Ltd	0.86
Hindalco Industries Ltd	0.85
Bharat Electronics Ltd	0.84
Jindal Steel and Power Ltd	0.83
United Spirits Ltd	0.81
Ashok Leyland Ltd	0.80
Crompton Greaves Consumer Electricals Limited	0.79
Brigade Enterprises Ltd	0.77
Persistent Systems Limited	0.76
Godrej Consumer Products Limited	0.68
Greenpanel Industries Limited	0.66
Wipro Ltd	0.65
Apollo Hospitals Enterprise Ltd	0.64
Dixon Technologies India Ltd	0.64
HCL Technologies Ltd	0.59
Balrampur Chini Mills Ltd	0.58
Shree Cement Ltd	0.55
Interglobe Aviation Ltd	0.49
Zensar Technologies Limited	0.43
Torrent Pharmaceuticals Ltd	0.29
Tata Motors Ltd	0.24
Angel Broking Ltd	0.22
Dalmia Bharat Limited	0.19
Lakshmi Machine Works Ltd	0.04
Bharti Airtel Limited Partly Paid Up	0.04
Cipla Ltd	0.02

Equity	Kotak Opportunities Fund
Others	31.67
SBI ETF Nifty Bank	1.46
Hero Honda Motors Ltd	1.32
Fitan Industries Ltd	1.27
Sun Pharmaceuticals Ltd	1.14
Jnited Spirits Ltd	1.10
Bharat Electronics Ltd	1.01
/ I P Industries Ltd	1.01
Brigade Enterprises Ltd	0.99
HCL Technologies Ltd	0.98
Cummins India Ltd	0.97
Asian Paints Ltd	0.97
Astral Poly Technik Ltd	0.97
J B Chemicals & Pharmaceuticals Ltd	0.97
Century Plyboards India Ltd	0.95
Wipro Ltd	0.93
P I Industries Ltd	0.92
Honeywell Automation India Ltd	0.90
Fata Steel Ltd	0.87
Forrent Pharmaceuticals Ltd	0.84
Fata Motors Ltd	0.80
Apollo Hospitals Enterprise Ltd	0.80
Jnited Breweries LTD	0.79
P N C Infratech Ltd	0.78
Bandhan Bank Limited	0.75
Cipla Ltd	0.74
Jubilant Foodworks Ltd	0.72
Balrampur Chini Mills Ltd	0.69
Dixon Technologies India Ltd	0.68
CICI Prudential IT ETF	0.62
Angel Broking Ltd	0.57
nterglobe Aviation Ltd	0.55
Godrej Consumer Products Limited	0.53
Polycab India Limited	0.51
Ashok Leyland Ltd	0.50
Kotak IT ETF	0.48
Fata Power Company Ltd	0.47
/edant Eashions Ltd	0.42
Jindal Steel and Power Ltd	0.42
Zensar Technologies Limited	0.23
PB Fintech Limited	0.16
akshmi Machine Works Ltd	0.10

ANNEXURE



🖺 Market Outlook 🔓 Fund Performance 🔓 Contents 🗳 Individual Funds 🗳 Group Funds 🚮 🔍 🔪 🖂

The Break-up of Others is as given below

Equity Ko	tak Aggressive Growth Fund
Others	26.83
Titan Industries Ltd	1.98
Bharti Airtel Ltd	1.87
Sun Pharmaceuticals Ltd	1.58
Asian Paints Ltd	1.53
Hero Honda Motors Ltd	1.37
P I Industries Ltd	1.35
Hindalco Industries Ltd	1.30
Ashok Leyland Ltd	1.25
Godrej Consumer Products Limited	1.21
Bharat Electronics Ltd	1.19
Bata India Ltd	1.13
Honeywell Automation India Ltd	1.13
United Breweries LTD	1.07
Crompton Greaves Consumer Electricals L	imited 0.99
Bandhan Bank Limited	0.97
Jindal Steel and Power Ltd	0.91
Apollo Hospitals Enterprise Ltd	0.78
Cummins India Ltd	0.77
Interglobe Aviation Ltd	0.72
Shree Cement Ltd	0.71
HCL Technologies Ltd	0.48
ICICI Prudential IT ETF	0.47
Torrent Pharmaceuticals Ltd	0.45
Dalmia Bharat Limited	0.42
Tata Steel Ltd	0.41
TATA CONSUMER PRODUCTS LIMITED	0.37
Tech Mahindra Ltd	0.19
Wipro Ltd	0.18
Bharti Airtel Limited Partly Paid Up	0.07

Equity	Kotak Dynamic Balanced Fund
Others	12.00
Sun Pharmaceuticals Ltd	0.95
Dr Reddys Laboratories Ltd	0.92
Eicher Motors Ltd	0.88
Max Financial Services Ltd	0.87
Hindalco Industries Ltd	0.86
Shree Cement Ltd	0.83
Hero Honda Motors Ltd	0.77
Bharat Petroleum Corporation Ltd	0.75
HCL Technologies Ltd	0.74
HDFC Standard Life Insurance Compared	ny Ltd 0.65
National Thermal Power Corporation L	td 0.65
Nestle (India) Ltd	0.57
SBI Life Insurance Company Ltd	0.53
ICICI Lombard General Insurance Com	pany Ltd 0.52
P N C Infratech Ltd	0.49
Bajaj Auto Ltd	0.38
P I Industries Ltd	0.24
TATA CONSUMER PRODUCTS LIMITED	0.22
Britannia Industries Ltd	0.18

Equity	Pension Classic Opportunities Fund
Others	10.75
Sun Pharmaceuticals Ltd	1.64
Britannia Industries Ltd	1.49
Dr Reddys Laboratories Ltd	1.43
Hero Honda Motors Ltd	1.41
Shree Cement Ltd	1.16
Jindal Steel and Power Ltd	1.16
Cipla Ltd	1.12
HDFC Standard Life Insurance	Company Ltd 0.90
Bharat Petroleum Corporation L	.td 0.44

Equity	Guarantee Fund
Others	10.99
UltraTech Cement Ltd	0.59
HCL Technologies Ltd	0.53
Nestle (India) Ltd	0.52
Tata Steel Ltd	0.52
Tata Motors Ltd	0.50
J S W Steel Ltd	0.50
Hindalco Industries Ltd	0.49
Bajaj Finserv Ltd	0.48
Adani Ports and Special Economic Zone Ltd	0.46
Cipla Ltd	0.43
Oil & Natural Gas Corporation Ltd	0.42
Grasim Industries Ltd	0.41
Dr Reddys Laboratories Ltd	0.39
Bajaj Auto Ltd	0.38
Tech Mahindra Ltd	0.36
Eicher Motors Ltd	0.36
Divis Laboratories Ltd	0.35
Britannia Industries Ltd	0.34
IndusInd Bank Ltd	0.33
Apollo Hospitals Enterprise Ltd	0.33
Wipro Ltd	0.33
TATA CONSUMER PRODUCTS LIMITED	0.29
Hero Honda Motors Ltd	0.28
SBI Life Insurance Company Ltd	0.28
UPL Ltd	0.27
HDFC Standard Life Insurance Company Ltd	0.25
Coal India Ltd	0.23
Shree Cement Ltd	0.21
Bharat Petroleum Corporation Ltd	0.17

Equity	Kotak Dynamic Growth Fund
Others	22.33
Hero Honda Motors Ltd	1.03
Sun Pharmaceuticals Ltd	1.01
Asian Paints Ltd	0.99
Kotak Banking ETF - Dividend Payout Optic	on 0.99
Titan Industries Ltd	0.97
Somany Ceramics Ltd	0.95
J B Chemicals & Pharmaceuticals Ltd	0.94
Housing Development Finance Corp. Ltd	0.90
Cummins India Ltd	0.89
V I P Industries Ltd	0.82
Bata India Ltd	0.77
Jindal Steel and Power Ltd	0.77
Bharat Electronics Ltd	0.77
Bandhan Bank Limited	0.74
United Breweries LTD	0.73
Hindalco Industries Ltd	0.71
Dixon Technologies India Ltd	0.64
Honeywell Automation India Ltd	0.64
Persistent Systems Limited	0.63
United Spirits Ltd	0.63
Brigade Enterprises Ltd	0.61
Godrej Consumer Products Limited	0.56
Crompton Greaves Consumer Electricals L	imited 0.56
Balrampur Chini Mills Ltd	0.51
Greenpanel Industries Limited	0.50
Apollo Hospitals Enterprise Ltd	0.49
Shree Cement Ltd	0.43
Zensar Technologies Limited	0.43
Interglobe Aviation Ltd	0.41
Wipro Ltd	0.35
Torrent Pharmaceuticals Ltd	0.23
Ashok Leyland Ltd	0.23
Angel Broking Ltd	0.17
Dalmia Bharat Limited	0.16
HCL Technologies Ltd	0.09
Bharti Airtel Limited Partly Paid Up	0.04
Lakshmi Machine Works Ltd	0.03
Cipla Ltd	0.01

ANNEXURE



🖺 Market Outlook 🔓 Fund Performance 📲 Contents 🗳 Individual Funds 🗳 Group Funds 🚮 🔍 🔪 🖂

The Break-up of Others is as given below

Equity	Pension Frontline Equity Fund
Others	15.72
Sun Pharmaceuticals Ltd	1.75
State Bank of India	1.66
Maruti Suzuki India Ltd	1.62
Bharat Petroleum Corporation Ltd	1.55
UltraTech Cement Ltd	1.40
Hero Honda Motors Ltd	1.38
Shree Cement Ltd	1.36
Dr Reddys Laboratories Ltd	1.10
Housing Development Finance Corp. Lt	d 1.07
HCL Technologies Ltd	1.03
Britannia Industries Ltd	0.90
IndusInd Bank Ltd	0.53
HDFC Standard Life Insurance Compan	y Ltd 0.36

Equity K	otak Pension Opportunities Fund
Others	14.88
Hindalco Industries Ltd	1.62
Cipla Ltd	1.53
Nestle (India) Ltd	1.46
Dr Reddys Laboratories Ltd	1.37
Kotak Banking ETF - Dividend Payor	ut Option 1.19
Britannia Industries Ltd	1.10
Brigade Enterprises Ltd	1.06
HCL Technologies Ltd	0.98
Eicher Motors Ltd	0.86
Shree Cement Ltd	0.81
Hero Honda Motors Ltd	0.75
Bharat Petroleum Corporation Ltd	0.71
Tech Mahindra Ltd	0.65
HDFC Standard Life Insurance Com	pany Ltd 0.47
I T C Ltd	0.33

Equity	Pension Guarantee Fund
Others	12.44
UltraTech Cement Ltd	0.67
Nestle (India) Ltd	0.61
HCL Technologies Ltd	0.60
Tata Steel Ltd	0.58
Tata Motors Ltd	0.56
J S W Steel Ltd	0.56
Hindalco Industries Ltd	0.56
Bajaj Finserv Ltd	0.53
Adani Ports and Special Economic Zone Ltd	0.52
Cipla Ltd	0.49
Oil & Natural Gas Corporation Ltd	0.47
Grasim Industries Ltd	0.46
Dr Reddys Laboratories Ltd	0.45
Bajaj Auto Ltd	0.43
Tech Mahindra Ltd	0.41
Eicher Motors Ltd	0.40
Divis Laboratories Ltd	0.40
Britannia Industries Ltd	0.38
Apollo Hospitals Enterprise Ltd	0.38
IndusInd Bank Ltd	0.38
Wipro Ltd	0.37
TATA CONSUMER PRODUCTS LIMITED	0.32
Hero Honda Motors Ltd	0.32
SBI Life Insurance Company Ltd	0.31
UPL Ltd	0.30
HDFC Standard Life Insurance Company Ltd	0.28
Coal India Ltd	0.26
Shree Cement Ltd	0.25
Bharat Petroleum Corporation Ltd	0.20

Equity	Pension Balanced Fund II
Others	8.66
Mahindra & Mahindra Ltd	0.79
Dr Reddys Laboratories Ltd	0.79
Britannia Industries Ltd	0.64
Hindustan Unilever Ltd	0.62
Tata Steel Ltd	0.57
Eicher Motors Ltd	0.52
HCL Technologies Ltd	0.41
State Bank of India	0.39
Hero Honda Motors Ltd	0.35
Interglobe Aviation Ltd	0.34
Sun Pharmaceuticals Ltd	0.32
National Thermal Power Corporation Ltd	0.29
Power Grid Corporation of India Ltd	0.28
Bharat Petroleum Corporation Ltd	0.28
J S W Steel Ltd	0.22
Tata Motors Ltd	0.21
Adani Ports and Special Economic Zone Ltd	0.21
Oil & Natural Gas Corporation Ltd	0.19
Indian Oil Corporation Ltd	0.19
Grasim Industries Ltd	0.16
IndusInd Bank Ltd	0.14
Bajaj Auto Ltd	0.13
TATA CONSUMER PRODUCTS LIMITED	0.11
Divis Laboratories Ltd	0.11
UPL Ltd	0.11
SBI Life Insurance Company Ltd	0.10
HDFC Standard Life Insurance Company Ltd	0.10
Coal India Ltd	0.09

Equity	Kotak Group Balanced Fund
Others	18.16
J B Chemicals & Pharmaceuticals Ltd	0.87
Hero Honda Motors Ltd	0.86
P I Industries Ltd	0.84
Titan Industries Ltd	0.75
Somany Ceramics Ltd	0.74
Honeywell Automation India Ltd	0.74
United Breweries LTD	0.66
Crompton Greaves Consumer Electricals L	imited 0.66
Bandhan Bank Limited	0.66
V I P Industries Ltd	0.66
Sun Pharmaceuticals Ltd	0.62
Cummins India Ltd	0.62
Bata India Ltd	0.59
Dixon Technologies India Ltd	0.55
Bharat Electronics Ltd	0.55
Ashok Leyland Ltd	0.55
Persistent Systems Limited	0.53
Jindal Steel and Power Ltd	0.50
United Spirits Ltd	0.49
Asian Paints Ltd	0.48
Hindalco Industries Ltd	0.48
Apollo Hospitals Enterprise Ltd	0.47
Balrampur Chini Mills Ltd	0.47
Brigade Enterprises Ltd	0.47
Godrej Consumer Products Limited	0.43
Housing Development Finance Corp. Ltd	0.41
Wipro Ltd	0.40
Greenpanel Industries Limited	0.39
Shree Cement Ltd	0.37
Zensar Technologies Limited	0.36
Interglobe Aviation Ltd	0.31
Torrent Pharmaceuticals Ltd	0.18
HCL Technologies Ltd	0.14
Angel Broking Ltd	0.14
Dalmia Bharat Limited	0.14
Bharti Airtel Limited Partly Paid Up	0.03
Lakshmi Machine Works Ltd	0.03
Cipla Ltd	0.01

Disclaimer

🖫 Market Outlook 🔓 Fund Performance 🔓 Contents 🖺 Individual Funds 🖺 Group Funds 🚮 🔇 🔪 🖂



Disclaimer :

Though document is thoroughly researched & prepared by our fund experts, Kotak Mahindra Life Insurance Company Ltd however makes no warranties, representations, promises or statements that the information contained herein is clear, correct, precise or accurate. This document has been prepared for the purpose of providing an overview of KLI funds without taking account of any particular investor's objectives, financial situation or needs. You are therefore requested not to substitute this document with any professional opinion/advice and to use your discretion basis your financial objectives.

Risk factors :

- Unit Linked Life Insurance Products are different from traditional insurance products and are subject to the risk factors.
- The premium paid in Unit Linked Life Insurance Products are subject to investment risk associated with capital markets and the NAVs of the units may go up or down based on the performance of the fund and factors influencing the capital market and insured is responsible for his/her decisions.
- Kotak Life Insurance is only the name of the Insurance Company and the specified Unit Linked funds do not in any way indicate the quality of the contract, its future prospects or returns.
- · Please know the associated risks and the applicable charges from your insurance agent or the intermediary or policy document of the insurer.
- · Past performance of any of the funds is not indicative of their future prospects or returns.

About Us :

Kotak Mahindra Life Insurance Company Ltd.

Kotak Mahindra Life Insurance Company Limited (Kotak Life Insurance) is a 100% owned subsidiary of Kotak Mahindra Bank (Kotak). Kotak Life Insurance provides world-class insurance products with high customer empathy. Its product suite leverages the combined provess of protection and long term savings. Kotak Life Insurance is one of the fastest growing insurance companies in India and has covered over several million lives. For more information, please visit the company's website at https://www.kotaklife.com

Kotak Mahindra Group

Established in 1985, Kotak Mahindra Group is one of India's leading financial services conglomerate. In February 2003, Kotak Mahindra Finance Ltd. (KMFL), the Group's flagship company, received banking license from the Reserve Bank of India (RBI), becoming the first nonbanking finance company in India to convert into a bank - Kotak Mahindra Bank Ltd. The Group offers a wide range of financial services that encompass every sphere of life. From commercial banking, to stock broking, mutual funds, insurance and investment banking, the Group caters to the diverse financial needs of individuals and the corporate sector. The Group has a wide distribution network through branches and franchisees across India, and International Business Units. For more information, please visit the company's website at www.kotak.com

Trade Logo Disclaimer

Trade Logo displayed above belongs to Kotak Mahindra Bank Limited and is used by Kotak Mahindra Life Insurance Company Ltd. under license.

Kotak Mahindra Life Insurance Company Ltd; Regn. No.: 107, CIN: U66030MH2000PLC128503, Regd. Office: 2nd Floor, Plot # C- 12, G- Block, BKC, Bandra (E), Mumbai - 400 051.

Website: https://www.kotaklife.com WhatsApp: 9321003007 I Toll Free No. - 1800 209 8800